EXECUTIVE SUMMARY

• 5700 N Hwy I Melbourne, FL 32940



OFFERING SUMMARY

Available SF: 1,200 - 4,673 SF

Lease Rate: \$24.00 SF/yr (NNN)

Year Built: 2009

Building Size: 71,565 SF

PROPERTY OVERVIEW

The Meridian Center Professional Center. The building is fashioned after a traditional Europeanstyle open studio model. Large glass facades, as well as curved panel walls and projected panel entryways, provide architectural enhancements to the building and accentuate the design.

*Prime Riverview Location - Corner of USI and Pineda Causeway

*Easy access to I-95

*Close to Patrick AFB

 * Close to Orlando/Melbourne International Airport

LOCATION OVERVIEW

Prime Location - Corner of USI and Pineda Causeway

AVAILABLE SPACES

• 5700 N Hwy I Melbourne, FL 32940


Total Space 1,200 - 4,673 SF Lease Rate: \$24.00 SF/YR (NNN)

Lease Type: NNN Lease Term:

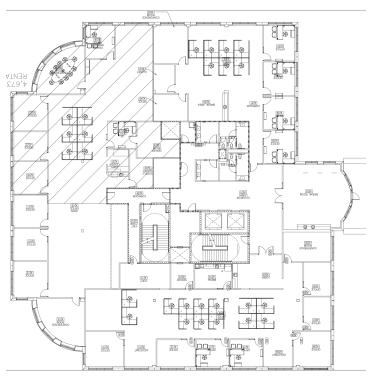
SPACE	LEASE RATE	LEASE TYPE	SIZE (SF)	TERM
First Floor	\$24.00 SF/YR	NNN	1,200 SF	Negotiable
2nd Floor	\$24.00 SF/YR	NNN	4,673 SF	Negotiable

Principal

ADDITIONAL PHOTOS







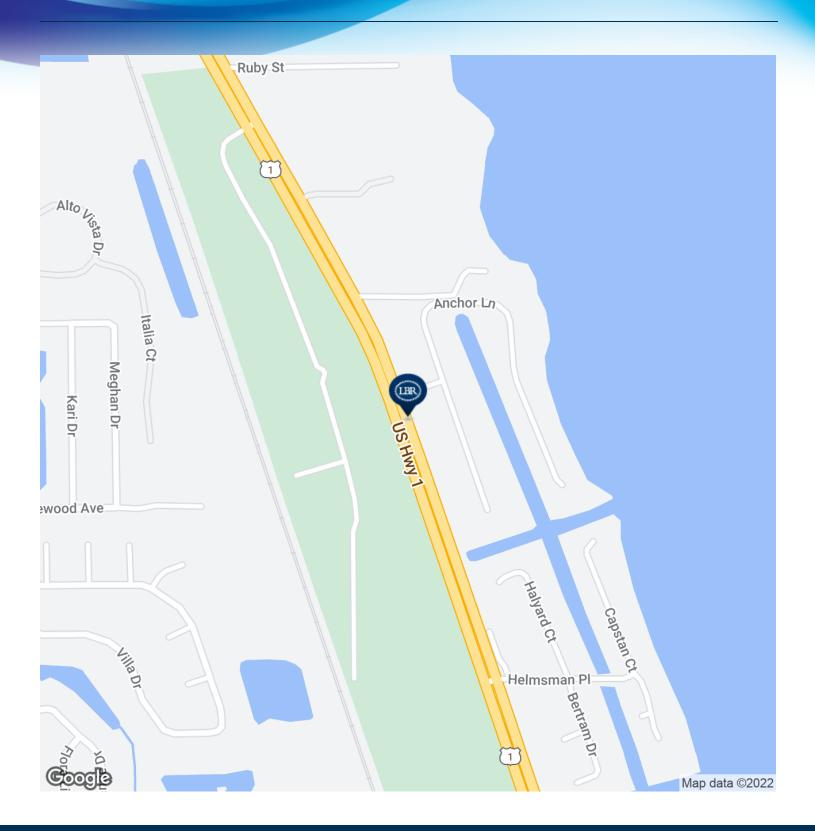
ADDITIONAL PHOTOS



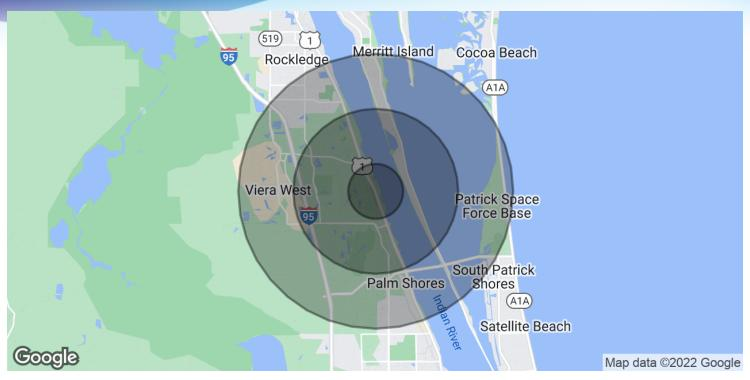




LOCATION MAPS



DEMOGRAPHICS MAP & REPORT



POPULATION	I MILE	3 MILES	5 MILES
Total Population	3,449	32,643	91,717
Average age	48.1	46.4	45.1
Average age (Male)	48.4	46.1	44.3
Average age (Female)	47.6	46.4	45.9
HOUSEHOLDS & INCOME	I MILE	3 MILES	5 MILES
Total households	1,382	13,077	38,045
# of persons per HH	2.5	2.5	2.4
Average HH income	\$98,424	\$89,571	\$78,034
Average house value	\$306,647	\$292,871	\$282,904

^{*} Demographic data derived from 2020 ACS - US Census