±12,350 SF Warehouse

2100 SW Conant Ave Port St Lucie, FL 34953

FOR SALE: \$2,550,000

Stuart Duffin, SIOR, CCIM Principal | Broker Associate +1 772 579 0370 sduffin@naisouthcoast.com

JJ Sanguily Sales Associate +1 772 834 3519 jj@naisouthcoast.com

N/Southcoast

Offering Summary Price: \$2,550,000

Description


This versatile 12,350-square-foot fenced in warehouse on a spacious 1.014-acre lot in Port St. Lucie presents a prime opportunity for businesses needing ample industrial space. Ideally located with convenient access to major roadways, the property is well-suited for a range of uses, from storage and distribution to light manufacturing. The expansive open floor plan offers flexibility in layout and workflow, while the surrounding acreage provides plenty of room for parking, loading, or potential expansion. Built with durability in mind, the structure features high ceilings and a robust build to support demanding operations with minimal maintenance. This property offers an ideal solution for companies looking to establish or expand their presence in Port St. Lucie's thriving industrial market.

Building Features

Parcel ID: 3420-650-1131-000-0 Building Size: ±12,350 Square Feet Building Height: 2 Story Overhead Doors: Six (6) Doors, 14' in Height Year Built: 1989 Site Area: 1.014 Acres Land Use: Warehouse Fenced In Yard with Ample Parking Warehouse Clearance: 17.5' to the underside of the crossbeam Three HVAC units service the office space in the large bay One 2-ton HVAC unit services the office space in the tenant's bay













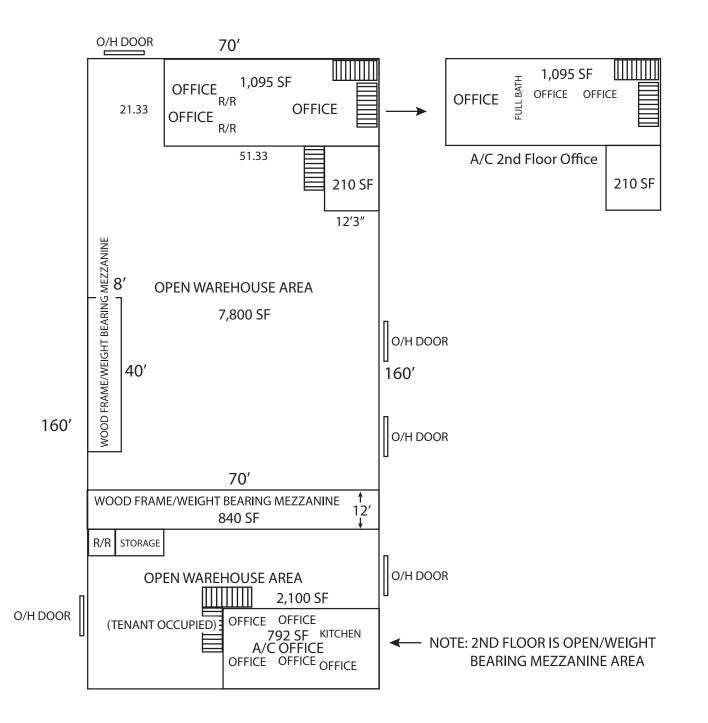




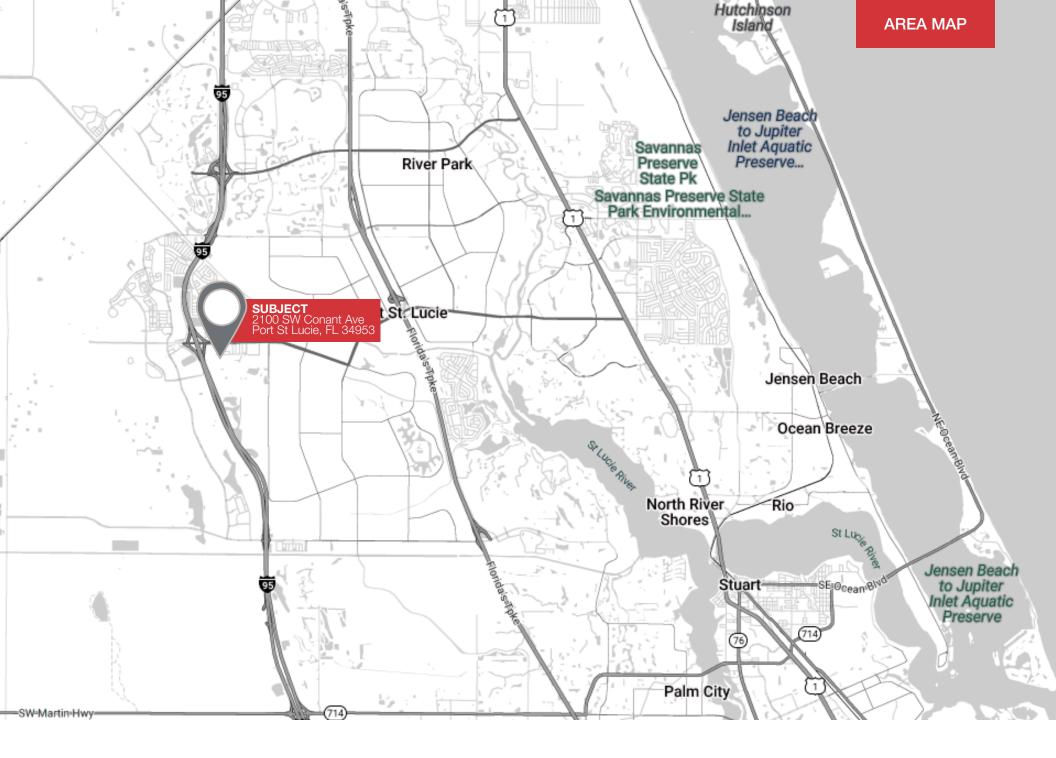




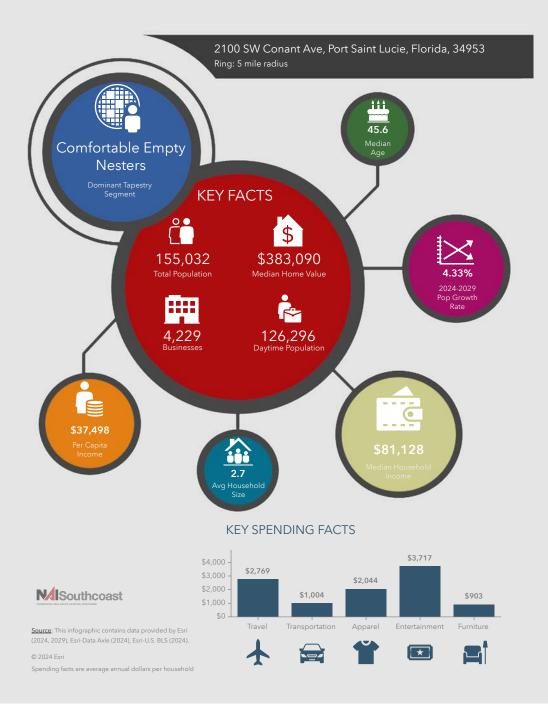








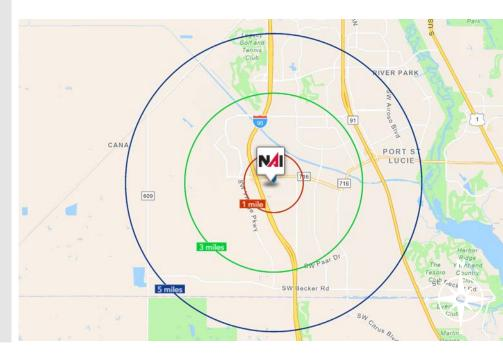




Population

1 Mile:	8,375
3 Mile:	80,489
5 Mile:	155,032
Average Househ	old Income
1 Mile:	\$98,001
3 Mile:	\$97,889
5 Mile:	\$101,384
Median Age	

1 Mile:	38.9
3 Mile:	45.4
5 Mile:	45.6





St Lucie County

Economic Expansion, 2019 - Present

Dirty Deeds Cleaning Service	Small Business	St. Lucie County	EXPANSION	31	44	26	6,000	2022	C
Drexel Metals	Manufacturing	Port St. Lucie	NEW	25	0	7	25,000	r Year	
PlusOneAir	Aviation	St. Lucie County	NEW	25	0	38	25,000	alende	Amazon Deliv
Pursuit Boats II	Marine	St. Lucie County	EXPANSION	200	404	652	236,000		Arcosa Meye
Ross Mixing	Manufacturing	Port St. Lucie	EXPANSION	16	40	46	55,000		Glades Comr
California Closets	Warehouse/ Distribution	St. Lucie County	EXPANSION	10	28	48	10,000		Glades Logist
Citrus Extracts	Manufacturing	Fort Pierce	NEW	40	35	25	75ft. Tower		Interstate Co
FedEx Ground	Warehouse/ Distribution	Port St. Lucie	NEW	490	0	469	245,000		Islamorada V
Indian River Spirits	Manufacturing	St. Lucie County	NEW	5	o	0	20,000		Legacy Park S
Interstate Crossroads Business Center by The Silverman Group	Industrial Development	Fort Pierce	NEW	755*	0	0	1,133,000		MJC Express Pursuit Boats
Legacy Park at Tradition by Sansone Group	Industrial Development	Port St. Lucie	NEW	2,146	o	ŧ	3,220,000		St. Lucie Com Tenet Health
Total Truck Parts	Warehouse/ Distribution	Port St. Lucie	EXPANSION	10	16	15	51,780		Tenet Health
Wolflube	Warehouse/ Distribution	St. Lucie County	NEW	15	0	15	30,000	2023	C
Amazon First-mile Fulfillment Center	Warehouse/Distribution	Port St. Lucie	NEW	500	0	0	1,100,000	ndar Year	Accel Industr
Chandler Bats	Manufacturing	Port St. Lucie	NEW	11	0	17	17,000	Cale	Dragonfly Co
Chemical Technologies Holdings	Manufacturing	St. Lucie County	NEW	5	0	2	8,000		LactaLogics
Cheney Brothers	Warehouse/Distribution	Port St. Lucie	NEW	350	0	201	427,000		Legacy Park C
Contender Boats	Marine	St. Lucie County	NEW	200	0	131	100,000		
D&D Welding	Manufacturing	St. Lucie County	EXPANSION	10	32	40	33,000		Orange 95 Co
FA Precast	Manufacturing	St. Lucie County	EXPANSION	0	22	23	17,000		Tradition Con
Freshco/Indian River Select	Manufacturing	Fort Pierce	EXPANSION	20	90	95	16,375		Treasure Coc
Jansteel	Manufacturing	Port St. Lucie	NEW	55	0	0	67,193		Twin Vee
Kings Logistics Center	Industrial Development	St. Lucie County	NEW	433*	0	52	650,000		
Maverick Boat Group	Marine	St. Lucie County	EXPANSION	150	520	470	106,000		* Projected ne
South Florida Logistics Center 95	Industrial Development	St. Lucie County	NEW	866*	0	0	1,300,000		per worker at ‡ Includes full-
SRS Distribution	Warehouse/Distribution	Fort Pierce	NEW	n	0	20	32,000		

Company Industry		Location	Project Scope	Projected New Jobs	Baseline Employment	2023 Total Employment	Facility Square Footage	
Amazon Delivery Station	Warehouse/Distribution	Port St. Lucie	NEW	200**	170	300	220,000	
Arcosa Meyer Utility Structures	Manufacturing	St. Lucie County	NEW	99	0	12	89,000	
Glades Commerce Center	Industrial Development	Port St. Lucie	NEW	192*	0	0	287,500	
Glades Logistics Park	Industrial Development	Port St. Lucie	NEW	236*	0	0	354,200	
Interstate Commerce Center	Industrial Development	Fort Pierce	NEW	138*	0	0	207,458	
Islamorada Distillery	Manufacturing	St. Lucie County	EXPANSION	15	0	8	19,841	
Islamorada Warehouse	Warehouse/Distribution	St. Lucie County	EXPANSION	0	0	0	22,000	
Legacy Park Spec A & Spec B	Industrial Development	Port St. Lucie	NEW	459*	0	10	688,000	
MJC Express	Transportation	Fort Pierce	NEW	25	0	0	6,000	
Pursuit Boats Phase 3	Marine	St. Lucie County	EXPANSION	100	634	652	109,000	
St. Lucie Commerce Center	Industrial Development	Fort Pierce	NEW	800*	0	0	1,200,000	
Tenet Health	Life Sciences	Port St. Lucie	NEW	600†	0	0	181,925	
				2,864	804	982	3,384,924	

Company	Industry	Location	Project Scope	Projected New Jobs	Baseline Employment	2023 Total Employment	Facility Square Footage
Accel Industrial Park	Industrial Development	Port St. Lucie	NEW	259*	170	0	389,000
Dragonfly Commerce Park	Industrial Development	Port St. Lucie	NEW	270*	o	0	405,508
LactaLogics	Life Science/Headquarters	Port St. Lucie	NEW	60	0	3	60,000
Legacy Park Cold Storage Facility	Warehouse/Distribution	Port St. Lucie	NEW	253*	0	0	380,000
Orange 95 Commerce Center	Industrial Development	Fort Pierce	NEW	391*‡	0	0	587,000‡
Tradition Commerce Park	Industrial Development	Port St. Lucie	NEW	355*	0	0	532,346
Treasure Coast Food Bank	Warehouse/Distribution	Fort Pierce	EXPANSION	53	71	71	113,000
Twin Vee Marine	Marine	Fort Pierce	EXPANSION	0	120	120	23,456
				1,641	361	194	2,490,310

* Projected new jobs are derived from the US Energy Information Administration Energy Consumption Survey = Median square feet per worker at 1,500 ** New facility in 2022, jobs transferred from 2019 project ‡ Includes full-time, part-time and per diem workers





City of Port St Lucie, Florida

In 1961, Port Saint Lucie was incorporated as a city. Today, consisting of 120 square miles with a population of more than 185,000, the City of Port St. Lucie is the 8th largest City in Florida and the 3rd largest City in South Florida, the 130th largest City in the United States. The city is led by a five-member elected Council, which sets policy and determines the long-term vision for the city. This system is called a Council-Manager form of local government. Each Council member has one vote, including the Mayor, so legislative authority is equally spread among all five members.

Development within the City has been primarily west of I-95 within the Tradition Development; however, there is much infill development occurring in the General Development platted areas of the city. At its inception, Port St. Lucie was platted by General Development company as 15,000 acres of 80x120 single family lots. The development patter has largely held true to this plat, with utilities, public works and roads being expanded over the decades to accommodate the growth of the city. As pro-growth municipality Port St. Lucie is generally viewed as a favorable environment to do business.



St. Lucie County, Florida

Extensive, dependable transportation and easy access is the key to growth, and St. Lucie County has both in abundance. Interstate Highway 95 and U.S. Highway 1 provide easy access to the country's east coast, from Key West to Maine. The Florida Turnpike stretches from just south of Miami through northern-central Florida, while State Road 70 runs from U.S. Highway 1 in Fort Pierce west to Bradenton, Florida. St. Lucie County offers a plethora of transportation linkages which include rail, a custom-serviced international airport, and a deep-water port – all of which enable easy access to all St. Lucie County has to offer. The St. Lucie County International Airport is also one of the busiest general aviation airports in the state.

The county has a population of over 358,704 and has experienced growth of over 28% since 2010. The area economy is a blend of emerging life science R&D with traditional manufacturing, agriculture, tourism and services. St. Lucie County's natural resources are enviable, with more than 21 miles of pristine coastline and beaches, coral reefs, more than 20,000 acres of public parks and nature preserves, and miles of rivers and waterways. The area boasts over 20 public and semiprivate courses, with prices ranging from upscale to very affordable, and the great weather allows for play all year round. St. Lucie County is home to Clover Park in Port St. Lucie, the Spring training home of the New York Mets.

The county is host to Indian River State College, an institution that has won national recognition for excellence and innovation applied toward training and education. St. Lucie County boasts 52 schools with a total of 43,612 students and 8,800 staff. The Economic Development Council of St. Lucie County (EDC) is a non-profit organization with the goal of creating more, high-paying jobs for residents by working in concert on agreed upon strategies to promote the retention and expansion of existing businesses, as well as attracting new ones to St. Lucie County. Workers employed in St. Lucie County are clustered in the Health Care and Social Assistance (18.4%), and Retail Trade (11.9%) industries. Workers living in St. Lucie County are concentrated in the Health Care and Social Assistance (16.3%), and Retail Trade (14.1%) industries. Since 2017 the EDC has facilitated 40 expansion and new attraction job creating projects with a net growth of building area of approximately 6,500,000 square feet.









Stuart Duffin, SIOR, CCIM Principal | Broker Associate

+1 772 579 0370 sduffin@naisouthcoast.com



JJ Sanguily Sales Associate +1 772 834 3519 jj@naisouthcoast.com

±12,350 SF Warehouse

2100 SW Conant Ave, Port St Lucie, FL 34953

FOR SALE: \$2,550,000

NISouthcoast