ALICO LOGISTICS CENTER

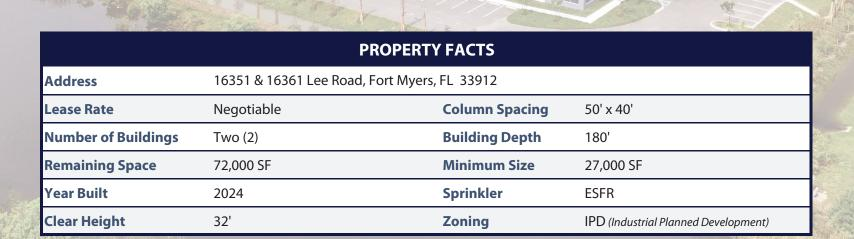
16351 & 16361 LEE ROAD FORT MYERS, FLORIDA 33912











600'-0" LEE ROAD **LEASED BUILDING 1** 108,000 SF ...0-.09 2 DRIVE IN DOORS + 20 DOCK DOORS ..0-,09 .0-.09 INP LEASED **LEASED LEASED** LEE ROAD 600'-0"

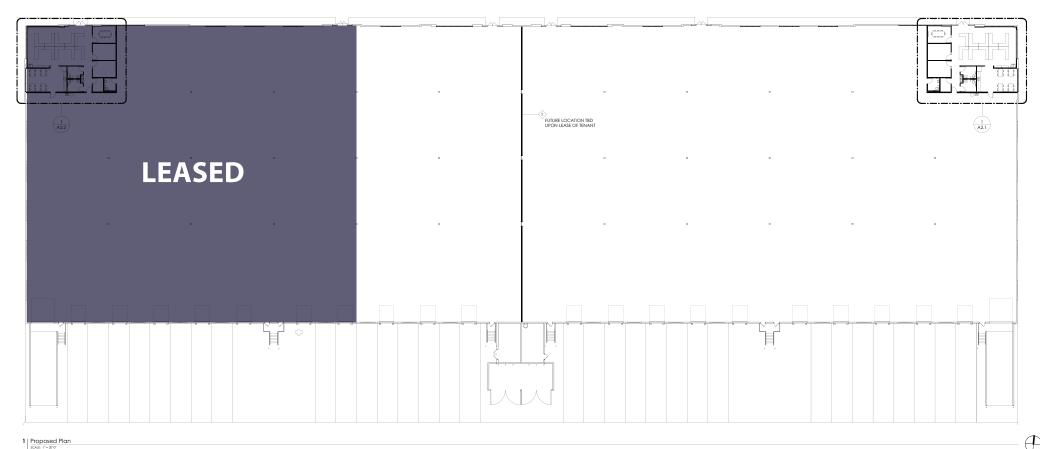
OVERALL SITE PLAN



Floor Plan BUILDING 1

16351 Lee Road





BUILDING 1 SPECIFICATIONS

108,000 SF Total
72,000 SF Remaining For Lease
Two (2) Dock Doors* Via Ramps
180' x 600'
135 Parking Spaces

* Base Building - Fourteen (14) Additional Dock Doors Available



Office Plan BUILDING 1

16351 Lee Road







SHELL DESCRIPTION



BUILDING AREA:	216,000 GSF (108,000 GSF Each)
SITE ACREAGE:	12.71 Acres
BUILDING DIMENSIONS:	180' x 600' Rear-Loaded
SPEED BAY:	60'
COLUMN SPACING:	50' x 40'
CLEAR HEIGHT:	32'
LIGHT DUTY PAVEMENT:	12" stabilized subgrade, 6" agg base, 1.5" bituminous
HEAVY DUTY PAVEMENT:	12" stabilized subgrade, 8" agg base, 2" bituminous
CONCRETE PAVEMENT:	12" stabilized subgrade, 7" thick concrete with welded wire fabric
TRUCK COURT:	180' deep – 60' concrete apron
AUTO PARKING:	254 stalls
FOUNDATIONS:	Shallow spread footings
SLAB ON GRADE:	7" thick unreinforced concrete
EXTERIOR WALLS:	Site casted concrete tilt panel walls
STRUCTURAL STEEL:	Tube steel columns, white roof deck, grey joists and girders
STRUCTURAL ROOF:	Single sloped ¼" per foot to truck court
ROOFING:	Mechanically fastened 60 mil TPO membrane with R-10 polyiso insulation

PLUMBING:	4" to 6" sanitary sewer along front bay, 2" domestic water along front bay
GLASS & GLAZING:	Four (4) main entrances. Clerestory windows along rear wall per building
DOCK DOORS:	20 (9' x 10') doors per building
DRIVE-IN DOORS:	2 (14' x 14') doors per building
FIRE PROTECTION:	ESFR
ROOF DRAIN SYSTEM:	Roof gutter and downspouts along dock wall
FLOOR SEALER:	One (1) coat of Ashford formula or equivalent
ELECTRICAL SERVICE:	1,600*-amp service at 480/277 V-3 phase
WAREHOUSE LIGHTING:	Emergency lighting and show lighting

^{*} Upgradeable to 2,000-amp service


CLICK HERE
TO VIEW
CONSTRUCTION
SCHEDULE

PROPERTY PHOTOS





















PRESENTED BY



BOB JOHNSTON, SIOR
PRINCIPAL
(239) 210-7601
BJOHNSTON@LEE-ASSOCIATES.COM



JERRY MESSONNIER, SIOR
PRINCIPAL
(239) 210-7610
JMESSONNIER@LEE-ASSOCIATES.COM



ADAM BORNHORST
SENIOR VICE PRESIDENT
(239) 210-7616
ABORNHORST@LEE-ASSOCIATES.COM



COMMERCIAL REAL ESTATE SERVICES



Capital Partners is an industry-leading, Minneapolis-based, commercial real estate developer, investor, and operator. For nearly three decades, Capital Partners has acquired, developed, and managed more than \$1.5 billion of institutional quality industrial property totaling more than 14 million square feet. Capital Partners' investment platform includes ownership of industrial assets, development, asset management, property management services, and full in-house accounting services.

LEE & ASSOCIATES | NAPLES - FT. MYERS

LEE-FL.COM 11215 METRO PARKWAY, BUILDING 1, SUITE 1 FORT MYERS, FL 33966

