

CORPOREX BUSINESS PARK

3719 CORPOREX PARK DRIVE | TAMPA, FL 33619

12,800-38,435 SF AVAILABLE





LEASING INFO & CONTACT

Jessica Mizrahi, SIOR Julia Silva, SIOR 813.804.0886 jmizrahi@lee-associates.com 813.230.8008 jsilva@lee-associates.com

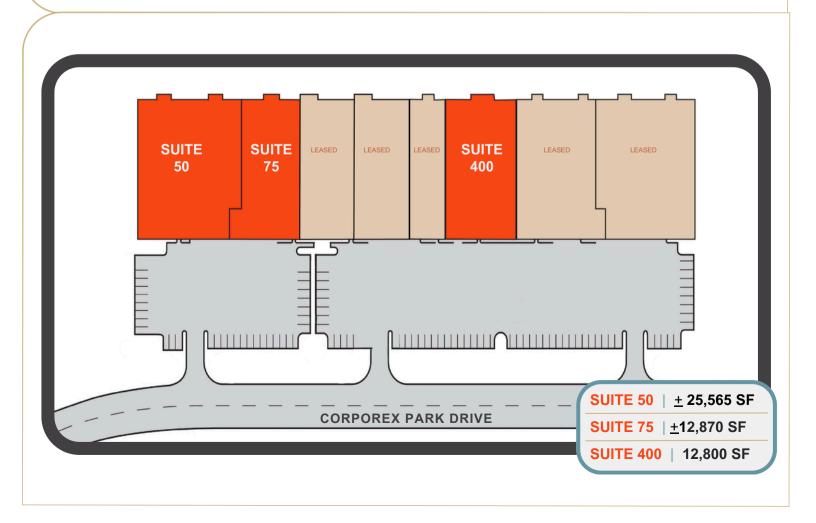


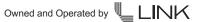
LOCATION OVERVIEW

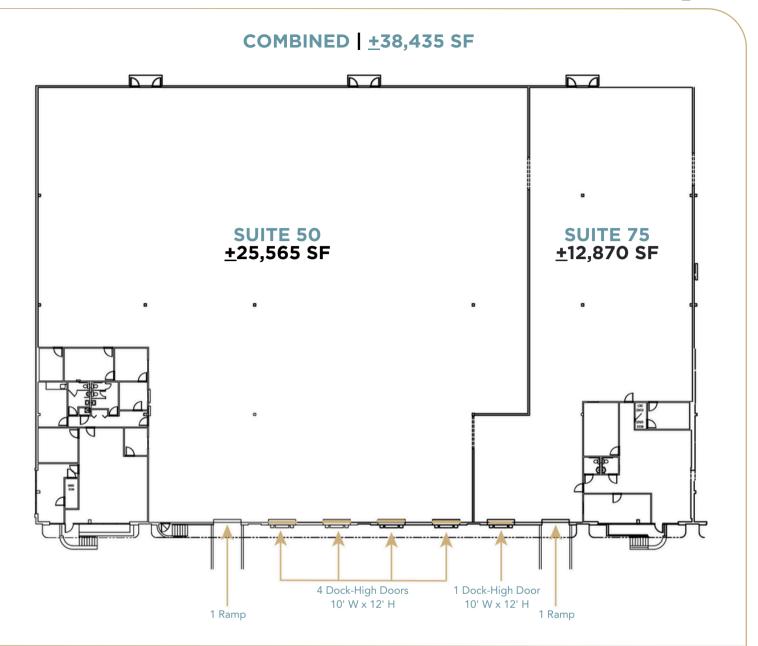
Corporex Business Park situated at 3719 Corporex Park Dr, Tampa, FL 33619, offers a prime location for businesses seeking efficient warehousing and distribution solutions. Located less than a mile from I-4 off of Exit 5,the location provides immediate access to major highways including I-75, and the Lee Roy Selmon Expressway, it ensures seamless connectivity within Tampa's industrial hub.

- U.S. Hwy. 301..... 3.0 miles | 6 minutes
- Selmon Expwy...... 5.8 miles | 8 minutes
- I-75...... 6.0 miles | 9 minutes
- Port Tampa Bay...... 7.5 miles | 15 minutes
- Tampa Int'l Airport..... 11.5 miles | 25 minutes

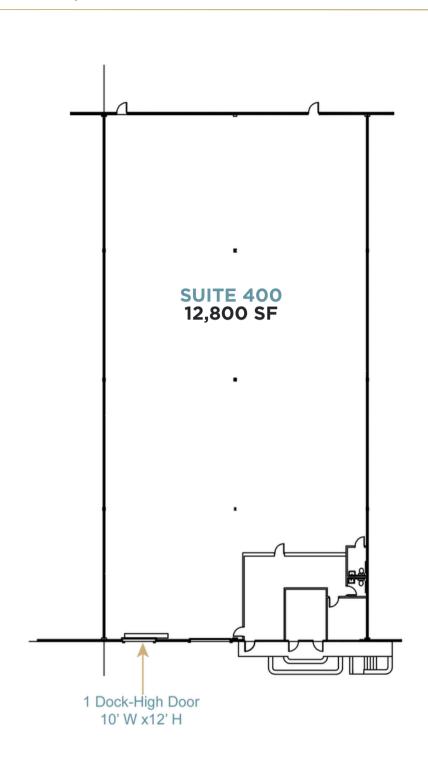








SUITE 50		SUITE 75	
PREMISES SF	<u>+</u> 25,565	PREMISES SF	<u>+</u> 12,870
OFFICE SF	<u>+</u> 2,550	OFFICE SF	<u>+</u> 1,710
OCCUPANCY	Available Now	OCCUPANCY	Available Now
CLEAR HEIGHT	24'	CLEAR HEIGHT	24'
LOADING	4 Dock-High Doors, 1 Ramp	LOADING	1 Dock-High Door, 1 Ramp
POWER	3 Phase, 120-208v, 150amps	POWER	3 Phase, 120-208v, 150amps
SPRINKLERS	Wet Pipe	SPRINKLERS	Wet Pipe
SECURITY	Fully Fenced	SECURITY	Fully Fenced



SU	ITE	400	
----	-----	-----	--

WAREHOUSE SF	12,080	LOADING	1 Dock-High Door
OFFICE SF	<u>+</u> 720	POWER	3 Phase, 120-208v, 150amps
OCCUPANCY	Available Now	SPRINKLERS	Wet Pipe
CLEAR HEIGHT	24'	SECURITY	Fully Fenced