

Presented by

Nikolaus M. Schroth, CCIM

Principal | Broker Associate +1 772 286 6292 nikschroth@naisouthcoast.com www.naisouthcoast.com J. Jeffery Allman, Jr.

Sales Associate +1 772 286-6292 c +1 772 283 1555 jeff@naisouthcoast.com www.naisouthcoast.com James McKinney

Sales Associate +1 772 349 3414 jamesmckinney@naisouthcoast.com www.naisouthcoast.com FOR LEASE:

\$1,700/ Month Gross \$1,800/ Month Gross

Property Details

Location: 1726 SW Biltmore St, Port St Lucie, FL 34984

Available Units: Unit 1722 - 1,000 SF

Unit 1712 - 1,000 SF

Pricing: Unit 1722 - \$1,700/month gross

Unit 1712 - \$1,800/month gross

Grade Level Door: 10' x 10'

Zoning: Service Commercial

Property Overview

Excellent small bay industrial flex building located just off of SW Biltmore Street with Crosstown Parkway to your north and Port St Lucie Boulevard to your south.

Units are currently office space but could be converted back to warehouse space with 10' x 10' grade level roll-up door. The building is constructed with concrete block.

Quick access to Florida Turnpike is available at the intersection of SW Port St. Lucie Boulevard and Interstate-95 you can conveniently cover the surrounding market area.







Exterior

















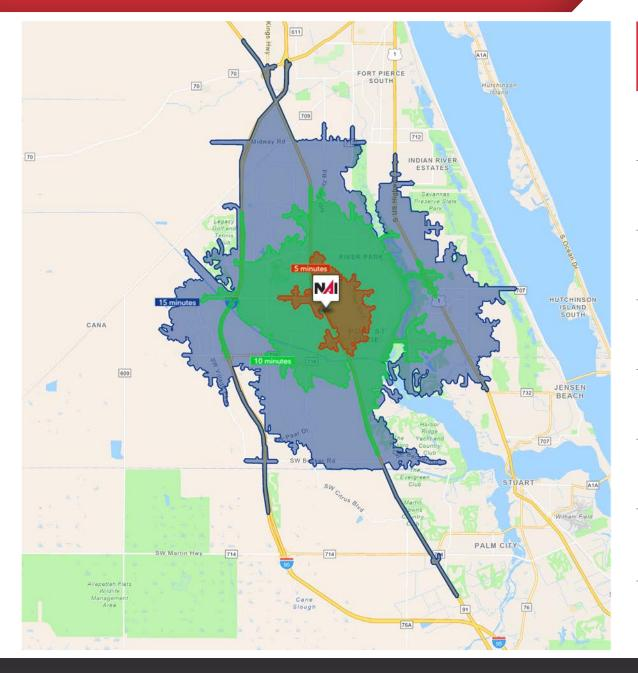






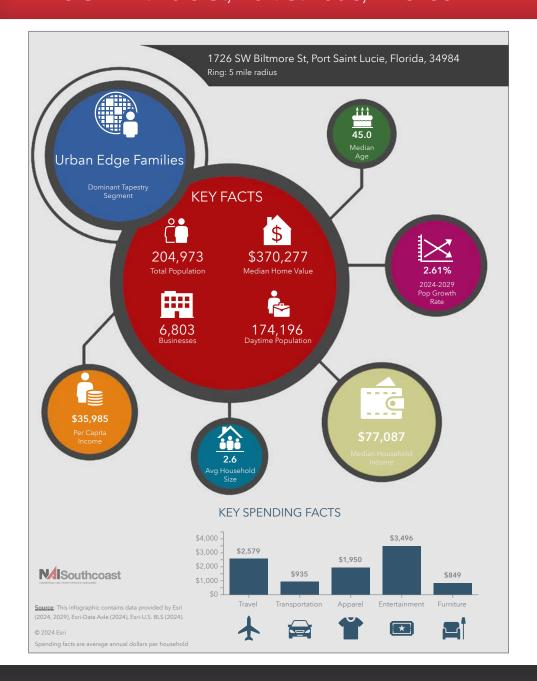


Drive Time



5 Minutes	10 Minutes	15 Minutes
12,194 2010 Population	78,552 2010 Population	161,709 2010 Population
15,516 2024 Population	98,197 2024 Population	218,048 2024 Population
23.97% 2010-2024 Population Growth	22.22% 2010-2024 Population Growth	29.67% 2010-2024 Population Growth
1.60% 2024-2029 (Annual) Est. Population Growth	1.33% 2024-2029 (Annual) Est. Population Growth	1.69% 2024-2029 (Annual) Est. Population Growth
40.9 2024 Median Age	42.9 2024 Median Age	44.7 2024 Median Age
\$86,700 Average Household Income	\$94,496 Average Household Income	\$94,046 Average Household Income
39.1% Percentage with Associates Degree or Better	50.1% Percentage with Associates Degree or Better	39.9% Percentage with Associates Degree or Better
55.1% Percentage in White Collar Profession	57.2% Percentage in White Collar Profession	57.6% Percentage in White Collar Profession

2024 Demographics



Population 1 Mile: 11,452 3 Mile: 96,756 5 Mile: 204,973

Average Household Income

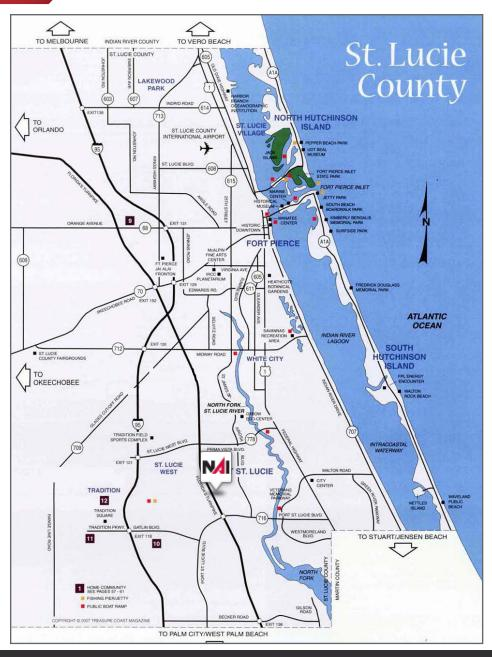
1 Mile: \$89,0943 Mile: \$94,0695 Mile: \$95,396

Median Age

1 Mile: 39.53 Mile: 42.85 Mile: 45.0







City Overview Port St. Lucie, Florida



In 1961, Port Saint Lucie was incorporated as a city. Today, consisting of 120 square miles with a population of more than 230,000, the City of Port St. Lucie is the 7th largest City in Florida, the 3rd largest City in South Florida, and the 112th largest City in the United States. The city is led by a five-member elected Council, which sets policy and determines the long-term vision for the city. This system is called a Council-Manager form of local government. Each Council member has one vote, including the Mayor, so legislative authority is equally spread among all five members.

Development within the City has been primarily west of I-95 within the Tradition Development; however, there is much infill development occurring in the General Development platted areas of the city. At its inception, Port St. Lucie was platted by General Development company as 15,000 acres of 80x120 single family lots. The development pattern has largely held true to this plat, with utilities, public works and roads being expanded over the decades to accommodate the growth of the city. As a pro-growth municipality, Port St. Lucie is generally viewed as a favorable environment to do business.

Regional Overview

St. Lucie County, Florida

Extensive, dependable transportation and easy access is the key to growth, and St. Lucie County has both in abundance. Interstate Highway 95 and U.S. Highway 1 provide easy access to the country's east coast, from Key West to Maine. The Florida Turnpike stretches from just south of Miami through northern-central Florida, while State Road 70 runs from U.S. Highway 1 in Fort Pierce west to Bradenton, Florida. St. Lucie County offers a plethora of transportation linkages which include rail, a custom-serviced international airport, and a deep-water port – all of which enable easy access to all St. Lucie County has to offer. The St. Lucie County International Airport is also one of the busiest general aviation airports in the state.

The county has a population of over 328,000 and has experienced growth of over 18% since 2010. The area economy is a blend of emerging life science R&D with traditional manufacturing, agriculture, tourism and services. St. Lucie County's natural resources are enviable, with more than 21 miles of pristine coastline and beaches, coral reefs, more than 20,000 acres of public parks and nature preserves, and miles of rivers and waterways. The area boasts over 20 public and semiprivate courses, with prices ranging from upscale to very affordable, and the great weather allows for play all year round. St. Lucie County is home to Clover Park in Port St. Lucie, the Spring training home of the New York Mets.

The county is host to Indian River State College, an institution that has won national recognition for excellence and innovation applied toward training and education. St. Lucie County boasts 39 schools with a total of 41,409 students and 5,205 staff. The Economic Development Council of St. Lucie County (EDC) is a non-profit organization with the goal of creating more, high-paying jobs for residents by working in concert on agreed upon strategies to promote the retention and expansion of existing businesses, as well as attracting new ones to St. Lucie County. Workers employed in St. Lucie County are clustered in the Health Care and Social Assistance (18.4%), and Retail Trade (11.9%) industries. Workers living in St. Lucie County are concentrated in the Health Care and Social Assistance (16.3%), and Retail Trade (14.1%) industries. Since 2017 the EDC has facilitated 40 expansion and new attraction job creating projects with a net growth of building area of approximately 6,500,000 square feet.











Nikolaus M. Schroth, CCIM Principal | Broker Associate +1 772 286 6292 nikschroth@naisouthcoast.com



J. Jeffery Allman, Jr.
Sales Associate
+1 772 286-6292 c +1 772 283 1555
jeff@naisouthcoast.com



James McKinney
Sales Associate
+1 772 349 3414
jamesmckinney@naisouthcoast.com



FOR LEASE:

\$1,700/ Month Gross \$1,800/ Month Gross

