#### Multi Tenant User / Investor Bldg. 4209 W Shamrock Ln Mchenry, IL 60050

## For Sale Or Lease

MLS #12010515

### OFFICE





### MULTI-TENANT OFFICE 20,000 SF

#### USER/INVESTOR OFFICE BUILDING 20,000 SF

For sale or lease, 24 year old 20,000 of masonry single story office building on 2.26 acres. 50% leased with \$158,770 current gross income (plus CAM and tax over stops).

**Unit B available for user or lease:** 10,000 SF has 17 office / conference room mix, large open area, 2 multi-stall bathrooms and break room. \$12 psf Gross (CAM & taxes included).

See proforma rent roll and operating statement. 7.4% CAP rate at 95% occupancy (using only \$12 psf gross for vacant 10,000 SF).

Two long term quality tenants – Dialysis since 2012 and Psychologist since 2016. Only a 9 iron from Northwestern Hospital.

### SALE: \$2,400,000 LEASE: UNIT B \$12. PSF (GROSS)

Specifications	
Size:	20,000 SF
Year Built:	2000
HVAC System:	GFA/ Central Air
Electrical:	200-600 amp
Sprinklers:	Yes
Washrooms:	Multiple
Ceiling Height:	Varies
Parking:	100 Common
Sewer/Water:	City
Zoning:	01
Taxes:	\$60,636.42 (2023)
PIN #:	14-03-476-011

CLICK HERE TO VIEW OUR WEBSITE

No warranty or representation is made as to the accuracy of the foregoing information. Terms of sale or lease and availability are subject to change or withdrawal without notice. This document is for information purposes only. No offer of sub-agency is being made.



Senior Broker **Bruce Kaplan** BruceK@PremierCommercialRealty.com O: 847.854.2300 xx20 C: 847.507.1759


www.PremierCommercialRealty.com | 847.854.2300 | 9225 S. Route 31, Lake in the Hills, IL 60156

#### Multi Tenant User / Investor Bldg. 4209 W Shamrock Ln Mchenry, IL 60050

# For Sale Or Lease























CLICK HERE TO VIEW OUR WEBSITE






No warranty or representation is made as to the accuracy of the foregoing information. Terms of sale or lease and availability are subject to change or withdrawal without notice. This document is for information purposes only. No offer of sub-agency is being made.



#### Multi Tenant User / Investor Bldg. 4209 W Shamrock Ln Mchenry, IL 60050

# For Sale Or Lease





CLICK HERE TO VIEW OUR WEBSITE

No warranty or representation is made as to the accuracy of the foregoing information. Terms of sale or lease and availability are subject to change or withdrawal without notice. This document is for information purposes only. No offer of sub-agency is being made.

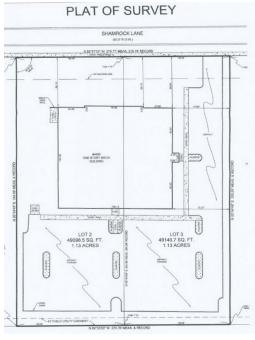
Senior Broker



## For Sale Or Lease

OFFICE





#### CLICK HERE TO VIEW OUR WEBSITE

No warranty or representation is made as to the accuracy of the foregoing information. Terms of sale or lease and availability are subject to change or withdrawal without notice. This document is for information purposes only. No offer of sub-agency is being made.



### OFFICE

## Rent Roll

							Security
Unit #	Tenant	SF	% of Bldg.	Annual Rent	Rent PSF	Expiration Date	Deposit
A	Dialysis	5,340 SF	26.7%	\$104,778.91	\$19.62	07/31/2027 *	\$6,230.00
В	Vacant	10,000 SF	50.0%	\$120,000.00	\$12.00		
С	Psychologist	4,660 SF	23.3%	\$53,991.00 ***	\$11.59	12/31/2028	\$5,000.00
	TOTAL ACTUAL:	:		\$158,769.91	(plus CAM ar	nd Taxes)	
	TOTAL POTENT	IAL:		\$278,769.91	(plus CAM ar	nd Taxes)	

\* Plus 5 year option to renew

\*\*\* Was not billed for CAM and Taxes in 2023 by mistake but will be billed \$3,990.00 in 2024

CLICK HERE TO VIEW OUR WEBSITE

No warranty or representation is made as to the accuracy of the foregoing information. Terms of sale or lease and availability are subject to change or withdrawal without notice. This document is for information purposes only. No offer of sub-agency is being made.



OFFICE

Income Summary	Proforma
Vacancy Cost	(\$13,939)
Gross Income	\$274,618
Expenses Summary	Proforma
Real Estate Taxes	\$60,636
Insurance	\$5,074
Off Site Management	\$2,750
Repairs and Maintenance	\$12,368
Electric	\$2,262
Water	\$1,418
Alarm	\$1,080
Cleaning	\$1,116
Lawn	\$4,062
Snow	\$4,395
Operating Expenses	\$95,161
Net Operating Income	\$179,457

CLICK HERE TO VIEW OUR WEBSITE

No warranty or representation is made as to the accuracy of the foregoing information. Terms of sale or lease and availability are subject to change or withdrawal without notice. This document is for information purposes only. No offer of sub-agency is being made.



OFFICE

Investment Overview	Proforma
Price	\$2,400,000
Price per SF	\$120
CAP Rate	7.40%
NOI	\$179,457

Operating Data	Proforma
Gross Scheduled Income	\$278,770
CAM/Tax Reimbursement	\$9,787
Total Scheduled Income	\$288,557
Vacancy Cost	\$13,939
Gross Income	\$274,618
Operating Expenses	\$95,161
Net Operating Income	\$179,457

CLICK HERE TO VIEW OUR WEBSITE

No warranty or representation is made as to the accuracy of the foregoing information. Terms of sale or lease and availability are subject to change or withdrawal without notice. This document is for information purposes only. No offer of sub-agency is being made.

