



MID-TOWN ORLANDO'S NEWEST INDUSTRIAL PARK

PHASE 2B 23,502 - 148,270 SF AVAILABLE







PHASE 2B COMING SOON

Princeton Oaks offers easy access to Orlando's primary roadways, and has proven effective for last mile logistics users as well as local businesses. Local developer Foundry Commercial and capital partner Prudential have designed.

Phase 1 was completed in July 2019 and consists of 5 buildings totaling 467,920 SF. Phase 2A completed in 2023 and added 284,112 SF. The park is 100% leased with the final two buildings delivering in 2025.

ALTERNATE ACCESS

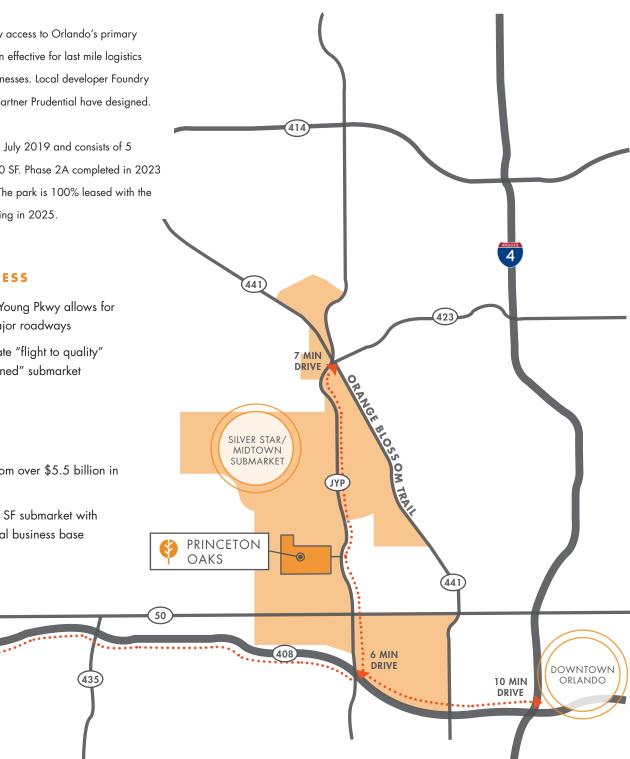
- Expansion of John Young Pkwy allows for easier access to major roadways
- New buildings create "flight to quality" inventory in "seasoned" submarket

PROXIMITY

20 MINUTES TO

THE TURNPIKE

- Less than 2 miles from over \$5.5 billion in new development
- Mid-town is a 25M SF submarket with established industrial business base



MID-TOWN ORLANDO'S NEWEST INDUSTRIAL PARK



PARK SPECIFICATIONS

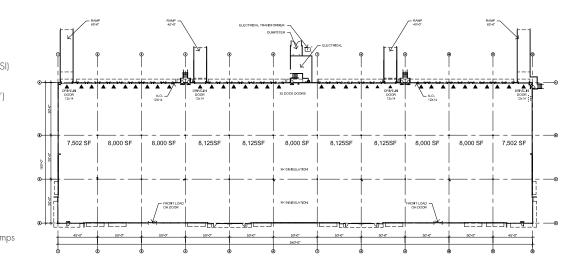
CLEAR HEIGHT	32'
BUILDING TYPE	Rear loading, dock-high doors
COLUMN SPACING	50'x 50'
LIGHTING	Interior, Exterior LED
SPRINKLER	ESFR Fire Protection

INTERMEDIARY RAMPS SPEC OFFICES WITH SHELL TENANT-READY Q2 2025

AVAILABILITY PHASE 2B

BUILDING 900

TOTAL SF:	87,504 SF
CONCRETE SLAB:	6" Slab (4,000 PSI)
overhead doors:	35 Rear-loading Dock high (9'x10')
CLEAR HEIGHT:	32′
COLUMN SPACING:	50 x 40' 60' speed bay
DIMENSIONS:	160' × 540'
PARKING RATIO:	1.3 / 1,000
FIRE:	ESFR
LIGHTING:	LED
OTHER:	Four 12' x 14' ramps



AVAILABILITY

AVAILABLE:	23,502 - 87,504 SF
OFFICE SF:	B-T-S
TRUCK COURT DEPTH:	120' Standalone
OVERHEAD DOORS:	35 Rear-loading, Dock high (9' x 10
RAMP DOORS:	12' × 14'

BUILDING 1000

TOTAL SF:	148,270 SF			RAMP 90'		RAMP 40'		ELECTRICAL TRAN				\[\n\ 40	we '		RAMF 60	; \	
CONCRETE SLAB:	6" Slab (4,000 PSI)	(f [−] ¥ ′		• •	•		electi	acar -	Å.	•	۱	, 	• •	9 (• ` <u></u> -}	ŀ
overhead doors:	43 Rear-loading Dock high (9'x10')	•-			 			│ ₽ ਸ਼ੑੑੑੑੑੑ ਸ਼ੑੑੑੑੑੑੑੑੑੑਸ਼ੑੑੑ	 		 			│ ₿╼ _┲ ╼╼╼╼╼	 	┆╤╤╕╣═╌┙	
CLEAR HEIGHT:	32′		DRIVE IN DOOR 12x14 5		к.о. 12X14	К.О. 12Х14	DRIVE-N DOOR 12x14	K.O. 12X14		43 DOCK DOORS	к.о. 12X14	DRIVE-N DOOR 12x14	к.о	К.О. 12X14		DRIVE-N DOOR 12x14	
COLUMN SPACING:	50 x 50' 60' speed bay	•-			ļ	 		 	ļ ·	ļ			Ļ	↓ - <u>−</u>	ļ		
DIMENSIONS:	210' × 700'		10,811 SF	10,500 SF	10,500 SF	10,575 SF	10,575 SF	10,500 SF	10,674 SF	10,674 SF	10,500 SF	10,575 SF	10,575 SF	10,500 SF	10,500 SF	10,811 SF	
PARKING RATIO:	1.3 / 1,000	©-		L	<u>∤</u>	<u>↓</u> 		+, 	∦ 	+ 	∤ 	∔, 	<u>∤</u> ∣	+ ↓	∲i		İ.
FIRE:	ESFR		205							R-10 INSULATION							Ľ
LIGHTING:	LED				FRONT			+ 		R-19 INSULATION			FROI				Ë.
OTHER:	Four 12' x 14' ramps	er er		¦γ			 	 		1	 	 	°'			 +====	Ľ.
			50-0	50-0"	50-0"	50-0 50-0	 	50-0	50°-0" 700°-0"	50-0"	50-0"		50-0	50-0	50-0	50'-0"	Ē
			o (Þ .	• •	ό (5	<u>ف</u>	•	٠	•	÷ 1	ė ·	é (9 (ક હ	÷


AVAILABILITY

AVAILABLE:	42,386 - 148,270 SF
OFFICE SF:	B-T-S
TRUCK COURT DEPTH:	120' Standalone
OVERHEAD DOORS:	43 Rear-loading, Dock high (9' x 10')
RAMP DOORS:	12' x 14'



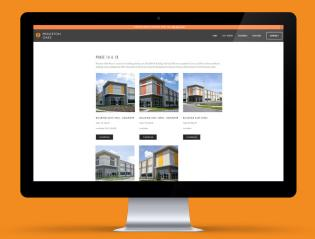
WHY PRINCETON OAKS

UTIL TIL TIL



PRINCETON OAKS | CALL ANYTIME TO TOUR: 407.748.5888





Find aerial videos of the site, updated leasing info, and more: **PRINCETONOAKSINDUSTRIAL.COM** CALL TODAY FOR MORE INFO:

JUSTIN RUBY, SIOR, CCIM 407.540.7727 Justin.Ruby@foundrycommercial.com

JOEY WOODMAN 407.748.5888 Joey.Woodman@foundrycommercial.com

TRAVIS HAMMOND 407.401.1707 Travis.Hammond@foundrycommercial.com

A DEVELOPMENT BY:



FOUNDRY COMMERCIAL 420 S Orange Ave, Suite 400 Orlando, FL 32801

Although the information contained herein was provided by sources believed to be reliable, Foundry Commercial makes no representation, expressed or implied, as to its accuracy and said information is subject to errors, omissions or changes.