

OFFICE, FLEX, R&D, MEDICAL BUILDING FOR SALE

Office, Flex Light Manufacturing

1450 Treeland Blvd SE Palm Bay, FL 32909
FOR SALE | \$2,500,000

presented by:

BRIAN L. LIGHTLE, CCIM, SIOR, CRE

Founder | Broker Associate 321.863.3228 brian@teamlbr.com

EXECUTIVE SUMMARY

• 1450 Treeland Blvd SE Palm Bay, FL 32909



OFFERING SUMMARY

Building Size:

APN#:

Sale Price: \$2,500,000

Situated on +/- I.81 Acres Manufacturing Complex

PROPERTY OVERVIEW

Security Fencing

Price / SF: \$177.42

Extraordinary Power Capacity to the Building

Including Exterior Transformer 250KVA 480 3-Phase

Interior Features:

Lot Size: 1.78 Acres

+/- 9530sf Manufacturing Space with 14' Clear Height , Non HVAC

+/- 4215 sf Seven Perimeter Offices, Reception, Conference Room

Including Bonus +/- I 200sf Mezzanine

Year Built: 1998

Break Area

14.091 SF

29 3709-MY-3042-4

37 Parking Spaces

Natural Gas Service to Building

_

LOCATION OVERVIEW

Zoning:

+/- 1.5 Miles to I-95


+/- I.3 Miles to Malabar Road

+/- 35 Miles to Port Canaveral

+/- 65 Miles to Orlando International Airport

ADDITIONAL PHOTOS


• 1450 Treeland Blvd SE Palm Bay, FL 32909













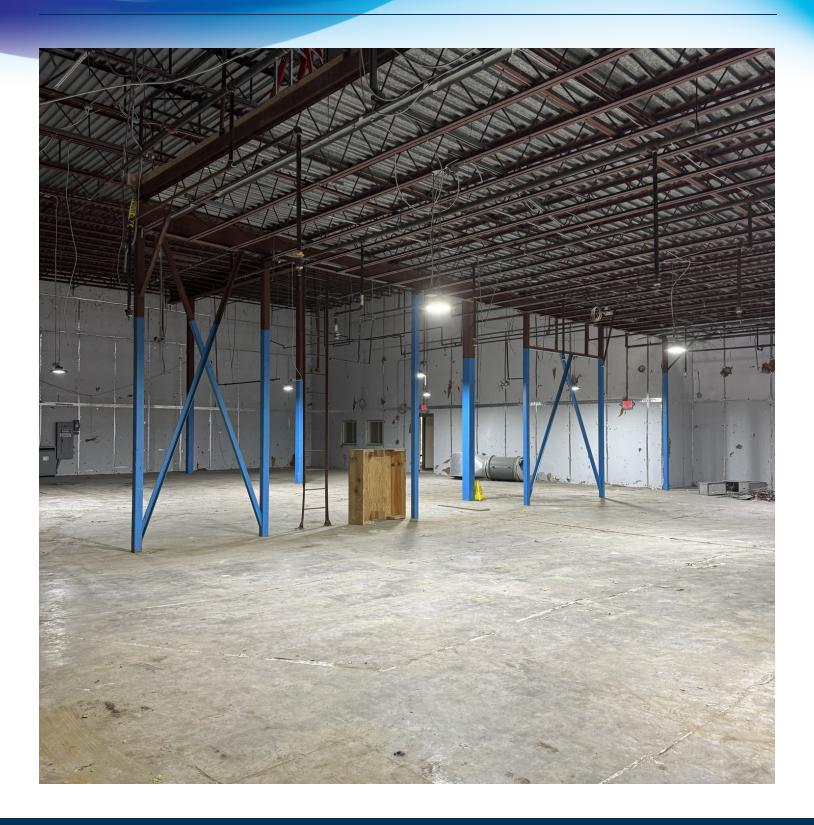
BRIAN L. LIGHTLE, CCIM, SIOR, CRE

Founder | Broker Associate 321.863.3228 brian@teamlbr.com

Lightle Beckner Robison, Inc.
321.722.0707 • teamlbr.com
70 W. Hibiscus Blvd.,
Melbourne, FL 32901

S

• 1450 Treeland Blvd SE Palm Bay, FL 32909



BRIAN L. LIGHTLE, CCIM, SIOR, CRE

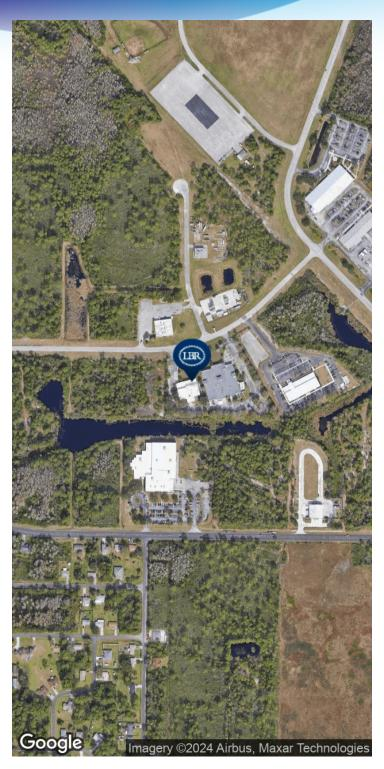
Founder | Broker Associate 321.863.3228 brian@teamlbr.com

Lightle Beckner Robison, Inc.

321.722.0707 • teamlbr.com 70 W. Hibiscus Blvd., Melbourne, FL 32901

LOCATION MAP

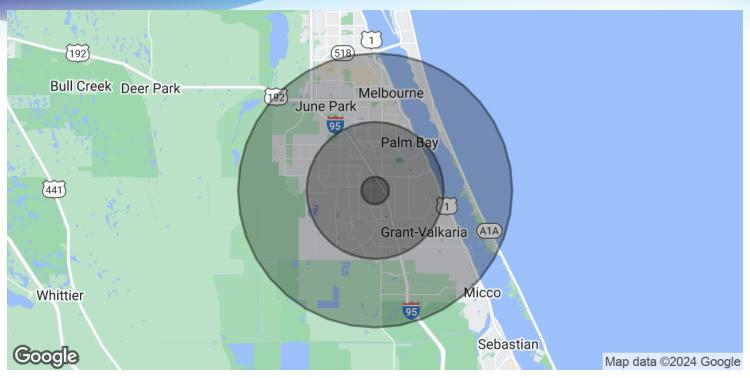
• 1450 Treeland Blvd SE Palm Bay, FL 32909





DEMOGRAPHICS MAP & REPORT

• 1450 Treeland Blvd SE Palm Bay, FL 32909



POPULATION	I MILE	5 MILES	10 MILES
Total Population	4,629	125,366	241,461
Average Age	41	44	45
Average Age (Male)	0	0	0
Average Age (Female)	0	0	0
HOUSEHOLDS & INCOME	I MILE	5 MILES	10 MILES
HOUSEHOLDS & INCOME Total Households	I MILE 1,789	5 MILES 50,288	10 MILES 98,761
Total Households	1,789	50,288	98,761
Total Households # of Persons per HH	1,789 2.6	50,288 2.5	98,761 2.4

Demographics data derived from AlphaMap