FOR LEASE 1,655 - 4,651 SF

POINCIANA MEDICAL ARTS BUILDING HCA FLORIDA POINCIANA HOSPITAL CAMPUS

339 CYPRESS PARKWAY | KISSIMMEE, FL 34759



Leasing Contacts:

Jason Bantel, CCIM
Senior Vice President
Heathcare Real Estate Advisor
jbantel@lee-associates.com
D 321.281.8509

Matt Weinberger Vice President Heathcare Real Estate Advisor mweinberger@lee-associates.com D 321.281.8510



1017 E South Street Orlando, FL 32801 www.leecfl.com



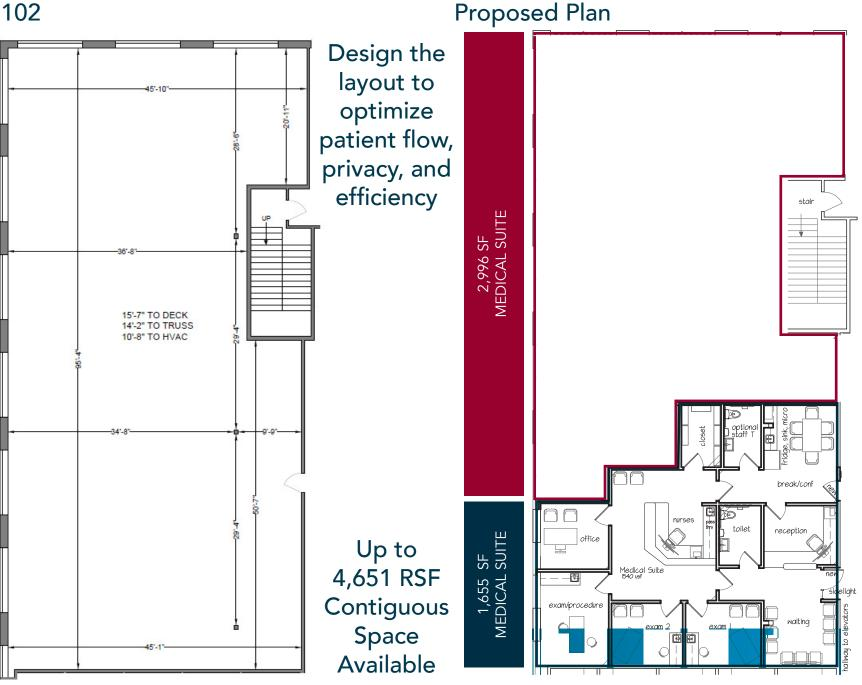
PROPERTY OVERVIEW

This 40,354 SF two-story, Class A medical office building is located on the HCA Florida Poinciana Campus in one of Central Florida's fastest growing communities and offers first-class medical space that can be customized to suit your practices needs. Suites are available from 1,366 to 4,651 SF.

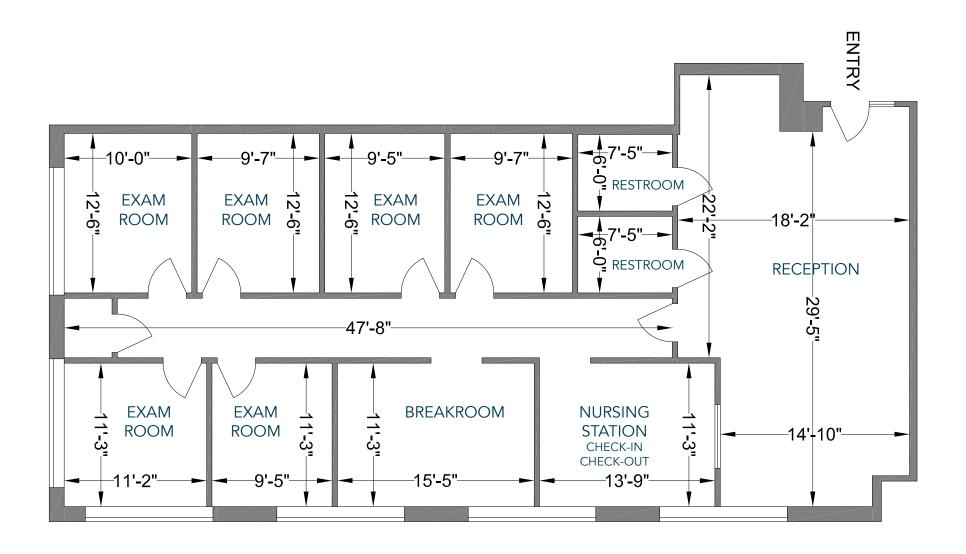
- Parking Ratio: 5/1,000 SF
- HCA Florida Poinciana Hospital is a 76 bed Acute Care Hospital with a 31 bed Emergency Room
- Class A Building Amenities
- Covered patient drop-off area
- Rate: Call Broker For Information

All information furnished regarding property for sale, rental or financing is from sources deemed reliable, but no warranty or representation is made to the accuracy thereof and same is submitted to errors, omissions, change of price, rental or other conditions prior to sale, lease or financing or withdrawal without notice. No liability of any kind is to be imposed on the broker herein.

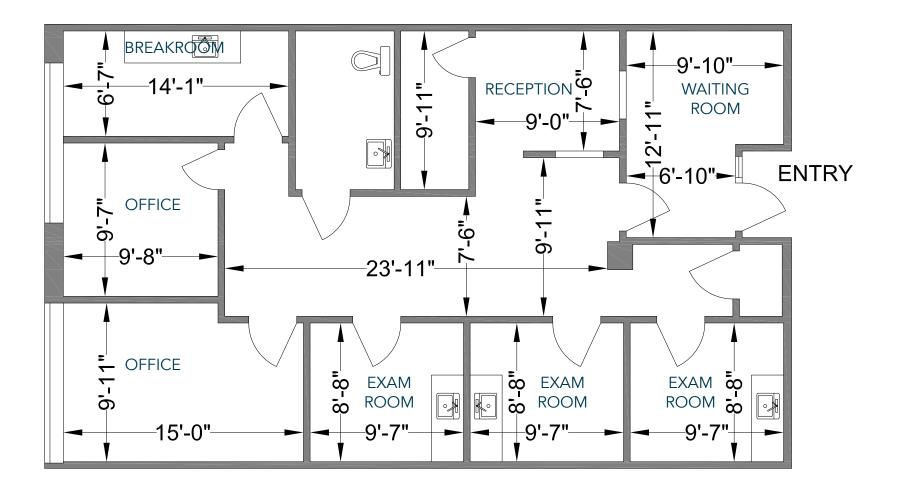
Suite 102

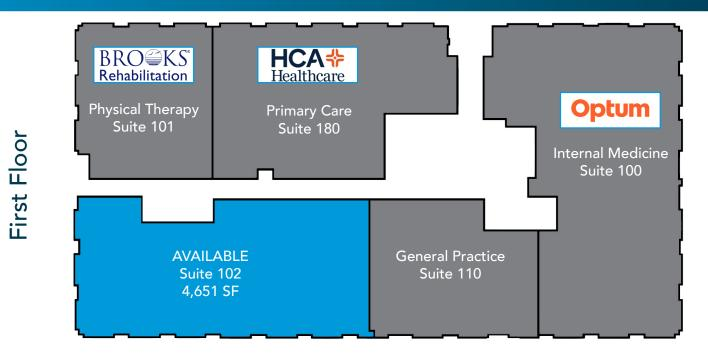


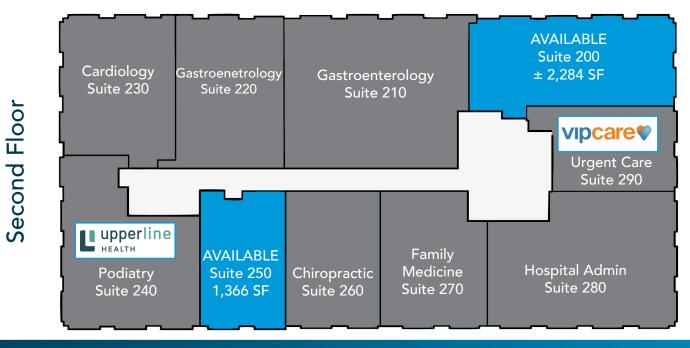
Suite $200 \mid \pm 2,284 \text{ SF}$




Suite 250 | ± 1,366 SF











14.5 MILES FROM INTERSTATE 4



17.3 MILES FROM US HIGHWAY 27

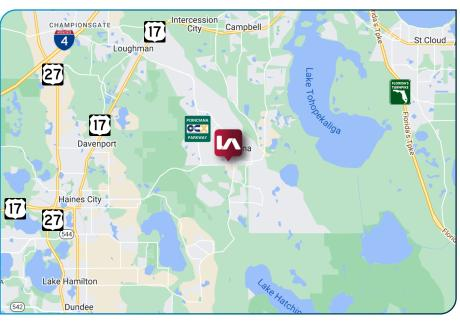


9.8 MILES FROM US HIGHWAY 17-92



2.5 MILES FROM NEW POINCIANA PARKWAY I-4 EXTENSION CORRIDOR







Population

1 Mile: 6,503 3 Mile: 41,556 5 Mile: 66,824



Age

20 - 34 (20.7%) 35 - 54 (22%) 55 - 74 (25.7%)



Households

1 Mile: 2,393 3 Mile: 16,043 5 Mile: 25,466



Avg Household Income

1 Mile: \$50,185 3 Mile: \$52,119 5 Mile: \$54,282

Health Care & Insurance

339 Cypress Pkwy, Kissimmee, Florida, 34759 Ring of 3 miles

This infographic provides a set of key demographic and health care indicators. Learn more about this data

Has One Type Of Health Insurance	20.9	13.1	25.7	9.0	
Population (ACS)	25.4	19.1	34.7	20.8	%
No Health Insurance	2.3	4.6	5.7	0.7	
Population Age	19<	19-34	35-64	65+	

Population



47,990

Civilian Noninstitutionalized Population (ACS)



Source: This infographic contains data provided by ACS (2017-2021), Esri-U.S. BLS (2023), Esri-MRI-Simmons (2023).

© 2024 Esr

Exercise (Percent of Adults)



49.5%

Exercise at home 2+

times per week



11.6%

Exercise at club 2+

times per week

Health Care Expenditure



\$3,583

Annual Health Insurance Expenditures



\$1,751

Medical Care

Health Care (Consumer Spending)	Annual Expenditure
Blue Cross/Blue Shield	\$957.8
Medicare Payments	\$767.4
Physician Services	\$199.7
Dental Services	\$340.4
Eyecare Services	\$68.1
Lab Tests/X-rays	\$53.1
Hospital Room & Hospital Service	\$181.1
Convalescent/Nursing Home Care	\$21.6



Medicare:

Population 65+

4,175
Medicare Only

820

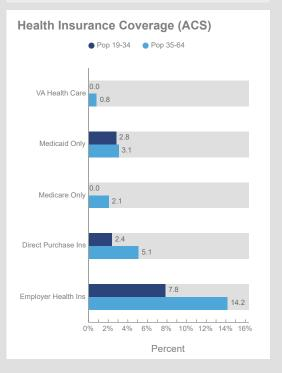
Direct-Purch & Medicare

2,088

Employer & Medicare

1,107
Medicare & Medicaid

dicare dicaid



2020 Census Summary

339 Cypress Pkwy, Kissimmee, Florida, 34759 Ring of 5 miles



The 2020 Census data includes information on population and housing as well as detailed data on age, sex, race, Hispanic origin, household and family type, relationship to householder, group quarters population, housing occupancy, and tenure.

2010-2020 ANNUAL GROWTH RATE







2.88% Population 33.08%

Group Quarters



Source: This infographic contains data provided by U.S. Census (2000, 2010, 2020).

KEY FACTS

73,859 26,437 **Housing Units Total Population**

940.5

3.07

23,944

87.8

Population Density

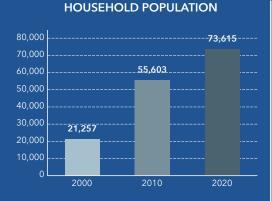
Average Household Size **Total Households**

Diversity Index

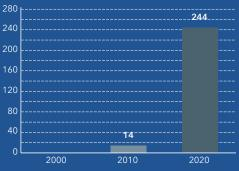


3.01%

Households



GROUP QUARTERS



Vhite	AL POPULATION BY	31.2%		■ 1 Race ■ 2+ Races	
Black	21	.1%	100%		
American Indian	0.5%		80%	23%	
Asian	2.6%		60%		
Pacific Islander	0.1%		40%	77%	
Other Race	21	.1%	20%		
2+ Races 0'		23.3% 1% 30% 36%	0%		

POPULATION BY AGE AND RACE	Less Than 18 Years	18 Years and Older
Total	17,176	56,683
1 Race	12,919	43,708
White	4,196	18,857
Black	4,207	11,406
American Indian/Alaska Native	102	290
Asian	304	1,584
Pacific Islander	23	41
Some Other Race	4,086	11,530
2 or More Races	4,257	12,975

2020 Census Summary

339 Cypress Pkwy, Kissimmee, Florida, 34759 Ring of 5 miles



The 2020 Census data includes information on population and housing as well as detailed data on age, sex, race, Hispanic origin, household and family type, relationship to householder, group quarters population, housing occupancy, and tenure.

Population by Relationship Other Nonrelatives - 2,7% Foster Child - 0.19 Other Relatives - 2,5% Son-in-law or Daughter-in-Parent-in-law - 0.8% Parent - 2,5% Brother/Sister - 1.6% Grandchild -Stepchild - 1.9% Adopted Child - 0.6% Biological Child Same-Sex Unmarried Partner Opposite-Sex Unmarried Partner Same-Sex Spouse -Opposite-Sex Spouse Householder 10 15 20 25 30 35 40

Source: This infographic contains data provided by U.S. Census (2000,

2010, 2020).

KEY	FA	CTS

73,859	26,437	940.5	3.07	23,944	87.8
Total Population	Housing Units	Population Density	Average Household Size	Total Households	Diversity Index

HISPANIC POPULATION BY AGE AND RACE	Less Than 18 Years	18 Years and Older	Total
Total	10,625	29,665	40,291
1 Race	6,997	18,126	25,123
White	2,489	6,024	8,514
Black	606	961	1,567
American Indian/Alaska Native	87	211	299
Asian	32	31	64
Pacific Islander	12	18	30
Some Other Race	3,770	10,881	14,651
2 or More Races	3,629	11,539	15,167

NON-HISPANIC POPULATION BY AGE AND RACE	Less Than 18 Years	18 Years and Older	Total
Total	6,551	27,017	33,568
1 Race	5,922	25,581	31,504
White	1,707	12,833	14,540
Black	3,602	10,445	14,047
American Indian/Alaska Native	14	79	93
Asian	272	1,552	1,825
Pacific Islander	11	23	34
Some Other Race	316	649	965
2 or More Races	629	1,436	2,064

2020 Census Summary

339 Cypress Pkwy, Kissimmee, Florida, 34759 Ring of 5 miles



The 2020 Census data includes information on population and housing as well as detailed data on age, sex, race, Hispanic origin, household and family type, relationship to householder, group quarters population, housing occupancy, and tenure.

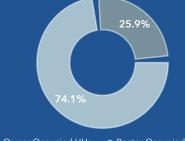
Households by Size	Number Per	cent
Total Households	23,944	-
1-Person Household	3,628	15%
2-Person Household	8,176	34%
3-Person Household	4,060	17%
4-Person Household	3,931	16%
5-Person Household	2,362	10%
6-Person Household	1,094	5%
7+ Person Household	694	3%
Average Household Size	3.07	-

Households by Type Married Couple ■ Cohabitating Couple ■ Male Householder: No Spouse Female Householder: No Spouse (25%) Source: This infographic contains data provided by U.S. Census (2000, 2010, 2020).



73,859 26,437 940.5 3.07 23,944 87.8 **Total Population Housing Units Population** Average **Total Households Diversity Index** Density Household Size

Total Housing Units by Occupancy





Total Housing Units by Vacancy





