### **EXECUTIVE SUMMARY**

Dairy Professional Center • 2201 Dairy Road West Melbourne, FL 32904



#### **OFFERING SUMMARY**

Available SF: 100 - 125 SF

**PROPERTY OVERVIEW** 

Prime Executive Office Space at 2201 Dairy Rd. with shared amenities:

- Conference Room
- Kitchen
- Open Workspace
- Waiting Room with Receptionist
- Water and Electric Included

**Lease Rate:** \$500.00 - 650.00 per

month (Gross)

#### **LOCATION OVERVIEW**

Centrally located near high-traffic Dairy Rd and US-192 Intersection.

**Building Size:** 3,875 SF

# **AVAILABLE SPACES**

Dairy Professional Center • 2201 Dairy Road West Melbourne, FL 32904


**Lease Rate:** \$500.00 - 650.00 PER MONTH (GROSS) **Total Space** 100 - 125 SF

Lease Type: Gross Lease Term:

SPACE	SPACE USE	LEASE RATE	LEASE TYPE	SIZE (SF)	TERM	COMMENTS
Suite A-101		\$500 PER MONTH	Gross	100 SF	Negotiable	
Suite A-106		\$650 PER MONTH	Gross	125 SF	Negotiable	

### **ADDITIONAL PHOTOS**

Dairy Professional Center • 2201 Dairy Road West Melbourne, FL 32904







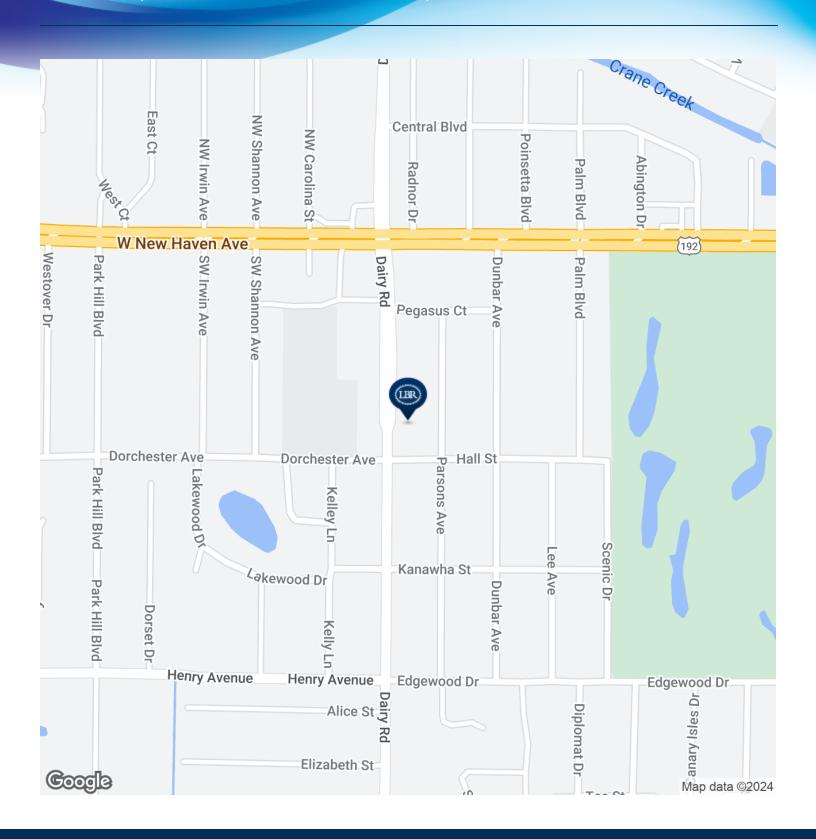
#### **ROB BECKNER, SIOR**

Principal 321.722.0707 XII rob@teamlbr.com Lightle Beckner Robison, Inc.

321.722.0707 • teamlbr.com 70 W. Hibiscus Blvd., Melbourne, FL 32901

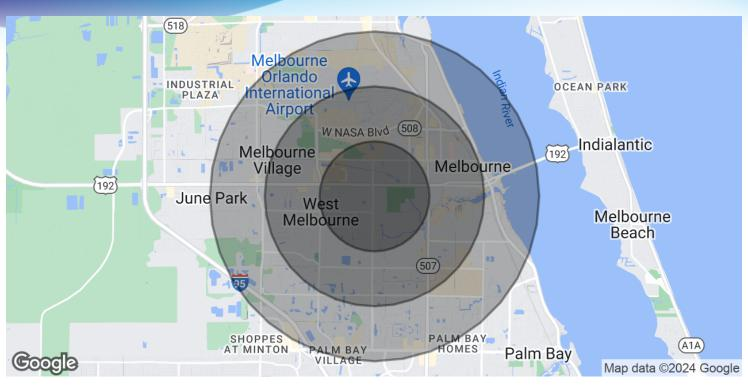
## **LOCATION MAP**

Dairy Professional Center • 2201 Dairy Road West Melbourne, FL 32904



### **DEMOGRAPHICS MAP & REPORT**

Dairy Professional Center • 2201 Dairy Road West Melbourne, FL 32904



POPULATION	I MILE	2 MILES	3 MILES
Total Population	7,028	27,781	56,299
Average Age	37.0	40.4	41.7
Average Age (Male)	37.2	37.6	39.3
Average Age (Female)	44.0	45.5	44.7
HOUSEHOLDS & INCOME	I MILE	2 MILES	3 MILES
Total Households	3,212	12,628	26,147
# of Persons per HH	2.2	2.2	2.2
Average HH Income	\$52,709	\$56,725	\$56,971
Average House Value	\$164,677	\$197,156	\$181,158

<sup>\*</sup> Demographic data derived from 2020 ACS - US Census