

MULTI TENANT INDUSTRIAL PROPERTY UNITS FOR LEASE

Main Street Palm Bay Warehouse, Manufacturing, Distribution

1720 Main St NE Palm Bay, FL 32905

+/- 10,546 SF OF INDUSTRIAL SPACE

presented by:

BRIAN L. LIGHTLE, CCIM, SIOR, CRE

Founder | Broker Associate 321.863.3228 brian@teamlbr.com

EXECUTIVE SUMMARY

• 1720 Main St NE Palm Bay, FL 32905



OFFERING SUMMARY

Available SF: +/-10,546

Lease Rate: \$10.00 SF/yr (NNN)

Lot Size: 1.72 Acres

Year Built: 1973

Building Size: 32,000 SF

Zoning:

PROPERTY OVERVIEW

Suite 4-6 \pm 10,546 Configured as \pm 2,779 sf of Office / Showroom Space and \pm 7767 sf Warehouse PLUS Bonus \pm 1,006sf Mezzanine Space, not included in total square footage. Ceiling Height 20' Wooden OH Deck in Warehouse

One 14x14 OHD plus one currently blocked , One 12x12 OHD, plus one currently blocked. Blocked doors can be reopened depending on Tenant's needs. 4 Bathrooms

Lease Term 3-5 years

LOCATION OVERVIEW

Located north of Palm Bay Road in the Main Street Corporate Center

+/- less than half a mile to US Highway I (Dixie Highway)

+/- 2 Miles to I-95 at Palm Bay Road

+/- 2 Miles to US 192 at US 1 / East West Connector to Orlando

BRIAN L. LIGHTLE, CCIM, SIOR, CRE


Founder | Broker Associate 321.863.3228 brian@teamlbr.com Lightle Beckner Robison, Inc.
321.722.0707 • teamlbr.com
70 W. Hibiscus Blvd.,
Melbourne, FL 32901


ADDITIONAL PHOTOS

• 1720 Main St NE Palm Bay, FL 32905
















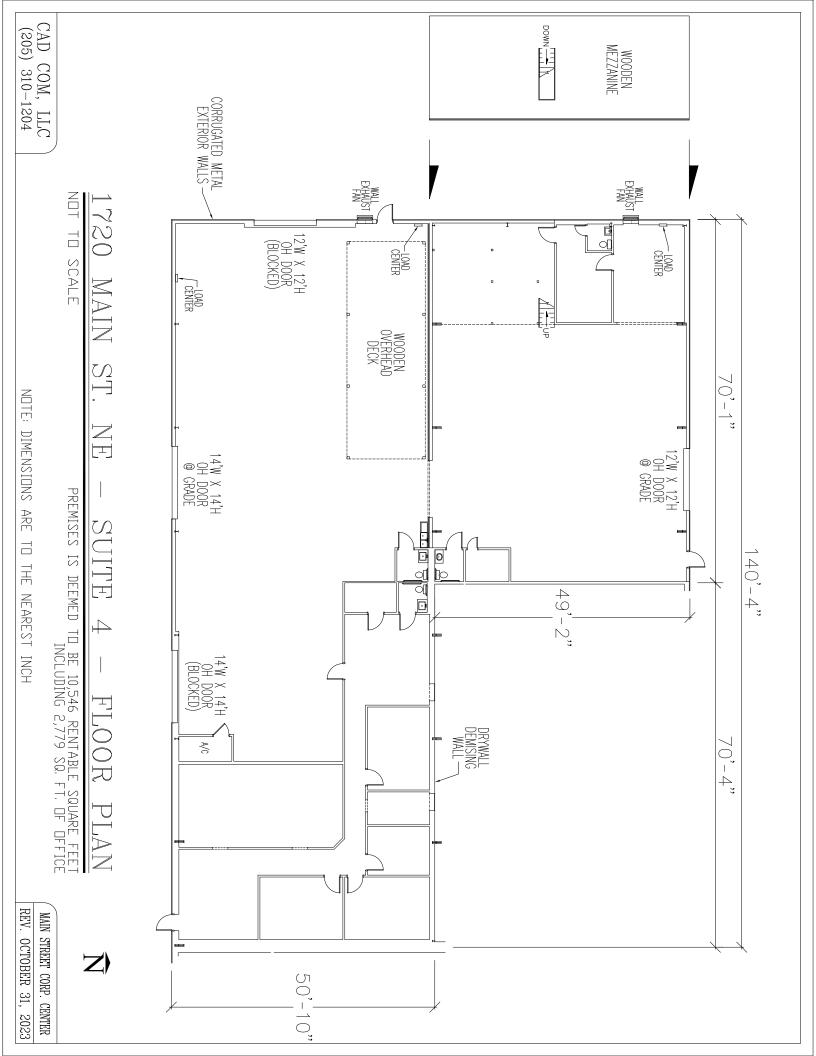




BRIAN L. LIGHTLE, CCIM, SIOR, CRE

Founder | Broker Associate 321.863.3228 brian@teamlbr.com

Lightle Beckner Robison, Inc.
321.722.0707 • teamlbr.com
70 W. Hibiscus Blvd.,
Melbourne, FL 32901



LOCATION MAP

• 1720 Main St NE Palm Bay, FL 32905

