

FOR LEASE



LISTING DATA

Available SF: 1,800 SF Office SF: 880 SF Clear Height: 16.8'

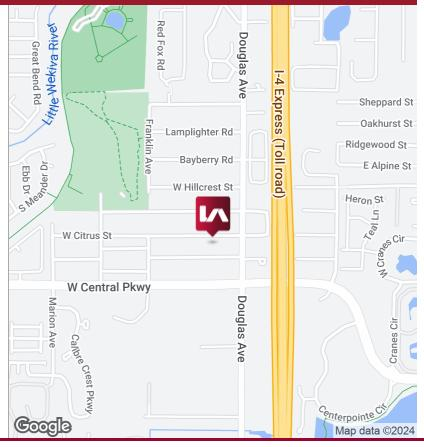
Doors: One Grade Level Door

Comments: This property offers small-bay users a functional footprint of office/warehouse square footage along with modern clear height and

professional ownership.

ECONOMIC DATA

Lease Rate: \$3,009/MTH plus sales tax





www.LeeCFL.com



RYAN GRIFFITH 321.281.8512

rgriffith@lee-associates.com

BROCK HOLSTON

321.281.8505

bholston@lee-associates.com

CHRISTOPHER "CJ" GRIFFITH

321.281.8508

cgriffith@lee-associates.com



FOR LEASE



LEASE INFORMATION

Lease Type:NNNLease Term:NegotiableTotal Space:1,800 SFLease Rate:\$3,009.00 per month

AVAILABLE SPACES

SUITE	TENANT	SIZE (SF)	LEASE TYPE	LEASE RATE	DESCRIPTION
1206	Available	1,800 SF	NNN	\$3,009 per month	880 SF office with one grade level door

www.LeeCFL.com

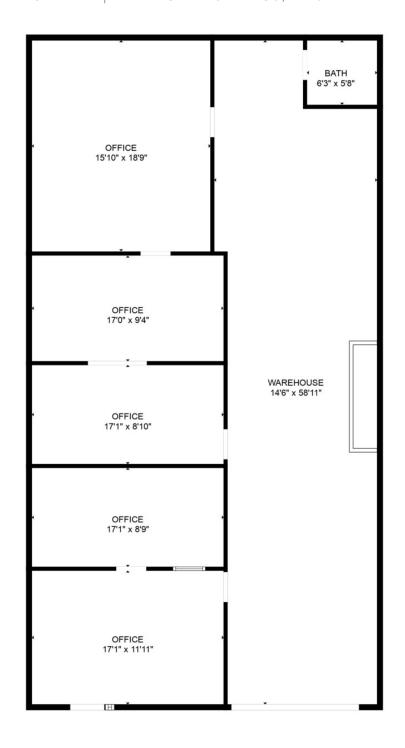
321.281.8512 rgriffith@lee-associates.com BROCK HOLSTON 321.281.8505

bholston@lee-associates.com

CHRISTOPHER "CJ" GRIFFITH 321.281.8508 cgriffith@lee-associates.com



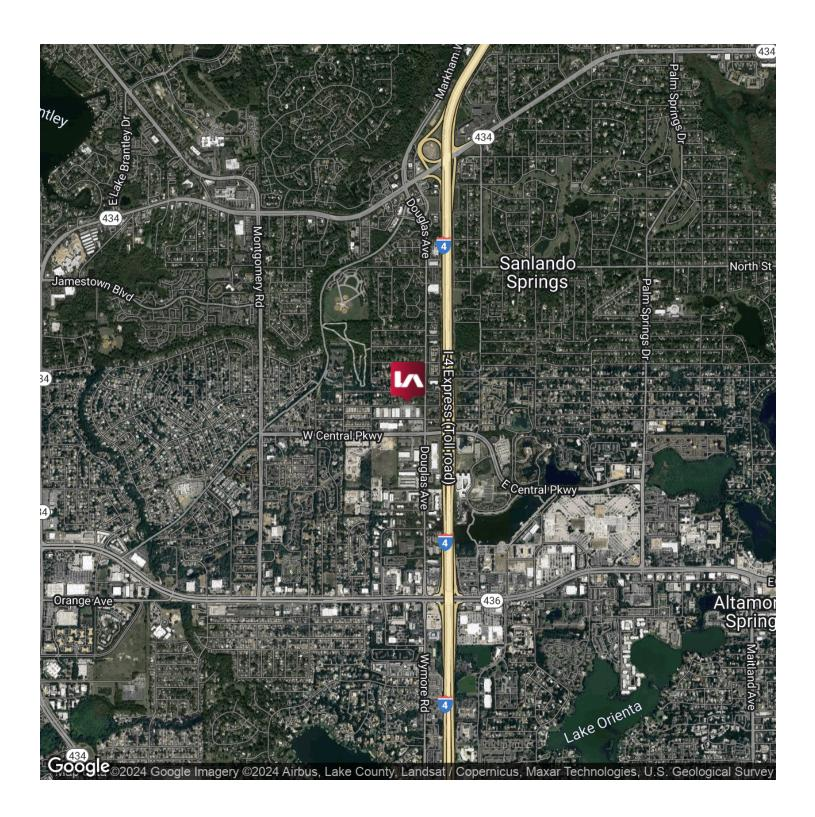
FOR LEASE







FOR LEASE



RYAN GRIFFITH 321.281.8512

rgriffith@lee-associates.com

BROCK HOLSTON

321.281.8505

bholston@lee-associates.com

CHRISTOPHER "CJ" GRIFFITH

321.281.8508

cgriffith@lee-associates.com