RETAIL SPACE FOR LEASE

Westport Plaza • 2025 Murrell Rd Rockledge, FL 32955



OFFERING SUMMARY

Available SF: 1,160 SF

Lease Rate: \$16.00 SF/yr

(\$4.50/sf NNN)

Lot Size: 1.24 Acres

Year Built: 2007

Building Size: 11,600 SF

Zoning: CI

Market: Central Brevard

Submarket: Rockledge

PROPERTY OVERVIEW

Great retail or office space available

Popular Westport Plaza in Rockledge

Other Tenants include Pizza Shop, Jewelry Store, H&R Block, and Spa Salon.

Only 1.5 miles to Wuesthoff Hospital and 10 miles from the approved Viera Health Park.

LOCATION OVERVIEW

Located between Barnes Blvd. and Eyster a main north/south commercial artery in Rockledge just west of US Hwy-I

AVAILABLE SPACES

Westport Plaza • 2025 Murrell Rd Rockledge, FL 32955

LEASE TYPE | \$4.50/sf NNN

TOTAL SPACE | 1,160 SF

LEASE TERM | Negotiable

LEASE RATE | \$16.00 SF/yr

Rockledge Jewelers	A Spa Salon	Martial Arts	Grooming by Brittany	H&R Block	Xhale Vape	Kava Bar	Massage Therapy	#180	Lello's Ristorante Pizzeria	
--------------------	-------------	--------------	----------------------	-----------	------------	----------	-----------------	------	-----------------------------	--

				UNAVA	ILABLE	AVAILABLE	
SUITE	TENANT	SIZE	TYPE	RATE	DESC	RIPTION	
#180	Available	1,160 SF	\$4.50/sf NNN	\$16.00 SF/yr	-		

vitor@teamlbr.com

ADDITIONAL PHOTOS

Westport Plaza • 2025 Murrell Rd Rockledge, FL 32955







JEFFERY T. ROBISON, CCIM

President | Broker 321.722.0707 X13 jeff@teamlbr.com **VITOR DE SOUSA, CCIM**

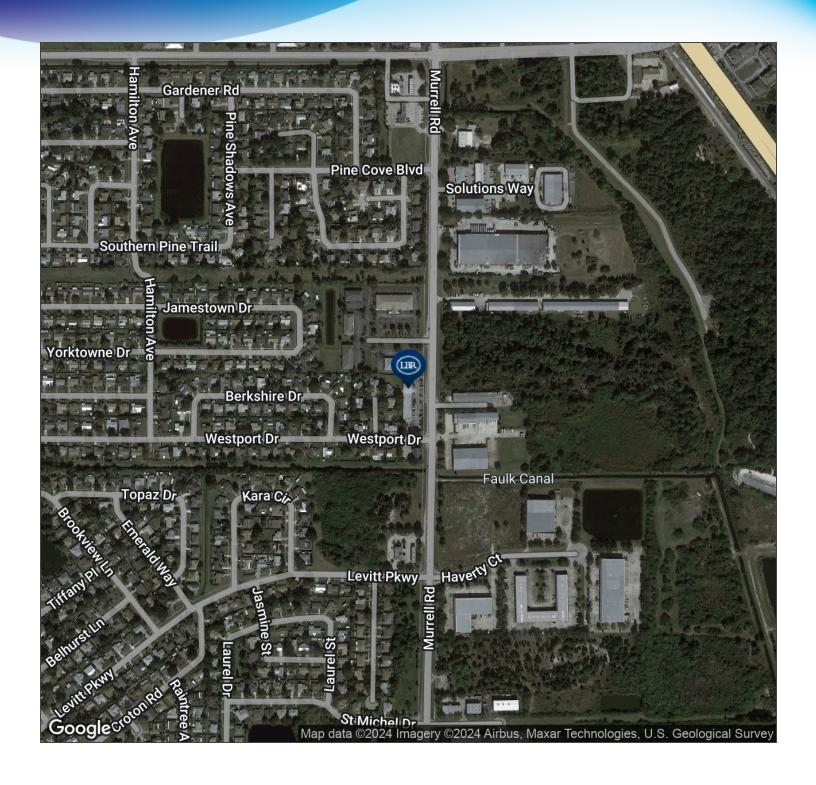
Retail Sales & Leasing 321.722.0707 X15 vitor@teamlbr.com

Lightle Beckner Robison, Inc.

321.722.0707 • teamlbr.com 70 W. Hibiscus Blvd., Melbourne, FL 32901

AERIAL MAP

Westport Plaza • 2025 Murrell Rd Rockledge, FL 32955



JEFFERY T. ROBISON, CCIM

President | Broker 321.722.0707 X13 jeff@teamlbr.com

VITOR DE SOUSA, CCIM

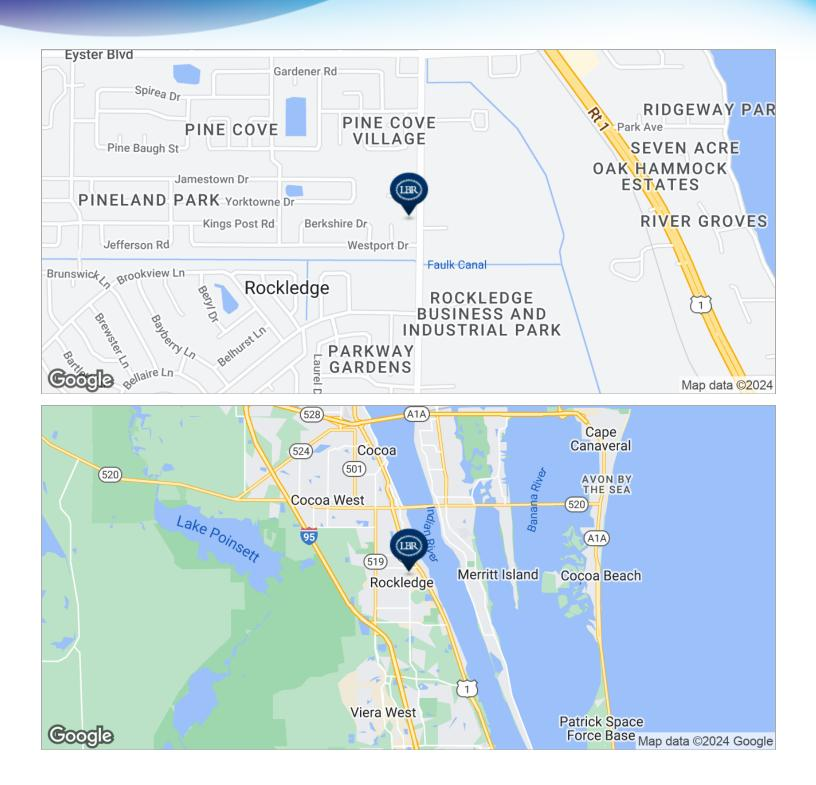
Retail Sales & Leasing 321.722.0707 X15 vitor@teamlbr.com

Lightle Beckner Robison, Inc.

321.722.0707 • teamlbr.com 70 W. Hibiscus Blvd., Melbourne, FL 32901

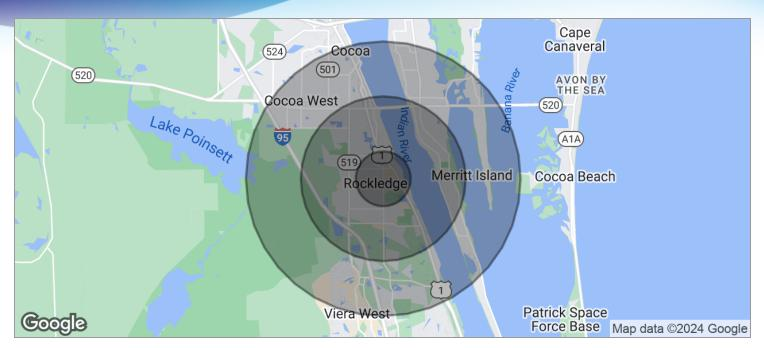
LOCATION MAPS

Westport Plaza • 2025 Murrell Rd Rockledge, FL 32955



DEMOGRAPHICS MAP

Westport Plaza • 2025 Murrell Rd Rockledge, FL 32955



POPULATION	I MILE	3 MILES	5 MILES	
TOTAL POPULATION	7,267	35,459	82,346	
MEDIAN AGE	43.8	43.8	43.0	
MEDIAN AGE (MALE)	44.1	43.7	42.3	
MEDIAN AGE (FEMALE)	43.3	43.8	43.2	
HOUSEHOLDS & INCOME	I MILE	3 MILES	5 MILES	
TOTAL HOUSEHOLDS	1 MILE 2,622	3 MILES 13,879	5 MILES 33,515	
TOTAL HOUSEHOLDS	2,622	13,879	33,515	

^{*} Demographic data derived from 2020 ACS - US Census