FOR LEASE

Cape Canaveral Professional Center • 7001 N Atlantic Ave Cape Canaveral, FL 32920

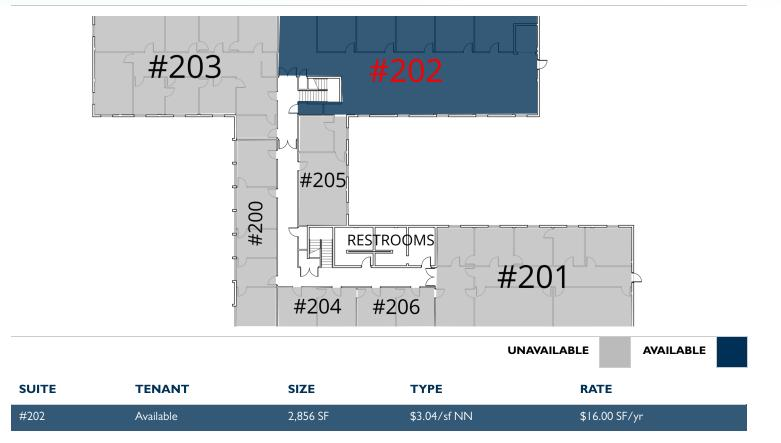


OFFERING SUMMARY		PROPERTY OVERVIEW
Available SF:	281 - 2,856 SF	Various office layouts, many move in ready.
Lease Rate:	\$16.00 SF/yr	Well maintained property with lush landscaping.
	(\$3.04/sf NN)	Monument signage available.
Lot Size:	91,912 SF	Located on Hwy. AIA (N Atlantic Ave.) Minutes from Port Canaveral & I.6 miles to 520 Causeway.
Year Built:	1961	PROPERTY HIGHLIGHTS
Building Size:	22,200 SF	Built out office spaces
		Various layouts
Zoning:	C2	Monument signage
		Freight elevator available
Market:	Brevard	Furniture in some offices
Submarket:	Cape Canaveral	Many suites move-in ready

JEFFERY T. ROBISON, CCIM

President | Broker 321.722.0707 X13 jeff@teamlbr.com Lightle Beckner Robison, Inc. 321.722.0707 • teamlbr.com 70 W. Hibiscus Blvd., Melbourne, FL 32901

AVAILABLE SPACES Cape Canaveral Professional Center • 7001 N Atlantic Ave Cape Canaveral, FL 32920 LEASE TYPE \$3.04/sf NN TOTAL SPACE 281 - 2,856 SF LEASE TERM | Negotiable LEASE RATE | \$16.00 SF/yr



JEFFERY T. ROBISON, CCIM

President | Broker 321.722.0707 X13 jeff@teamlbr.com Lightle Beckner Robison, Inc. 321.722.0707 • teamlbr.com 70 W. Hibiscus Blvd., Melbourne, FL 32901

AVAILABLE SPACES

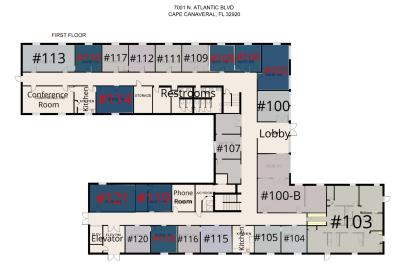
Cape Canaveral Professional Center • 7001 N Atlantic Ave Cape Canaveral, FL 32920

LEASE TYPE | \$3.04/sf NN

TOTAL SPACE | 281 - 2,856 SF

LEASE TERM | Negotiable

LEASE RATE | \$16.00 SF/yr



SUITE	TENANT	SIZE	ТҮРЕ	RATE
#102	Available	644 SF	\$3.04/sf NN	\$16.00 SF/yr
#106	Available	281 SF	\$3.04/sf NN	\$16.00 SF/yr
#108	Available	281 SF	\$3.04/sf NN	\$16.00 SF/yr
#110	Available	281 SF	\$3.04/sf NN	\$16.00 SF/yr
#114	Available	401 SF	\$3.04/sf NN	\$16.00 SF/yr
#118	Available	295 SF	\$3.04/sf NN	\$16.00 SF/yr
#119	Available	381 SF	\$3.04/sf NN	\$16.00 SF/yr
#121	Available	500 SF	\$3.04/sf NN	\$16.00 SF/yr


JEFFERY T. ROBISON, CCIM

President | Broker 321.722.0707 X13 jeff@teamlbr.com Lightle Beckner Robison, Inc. 321.722.0707 • teamlbr.com 70 W. Hibiscus Blvd., Melbourne, FL 32901

ADDITIONAL PHOTOS

Cape Canaveral Professional Center • 7001 N Atlantic Ave Cape Canaveral, FL 32920






JEFFERY T. ROBISON, CCIM

President | Broker 321.722.0707 X13 jeff@teamlbr.com Lightle Beckner Robison, Inc. 321.722.0707 • teamlbr.com 70 W. Hibiscus Blvd., Melbourne, FL 32901

INTERIOR PHOTOS

Cape Canaveral Professional Center • 7001 N Atlantic Ave Cape Canaveral, FL 32920







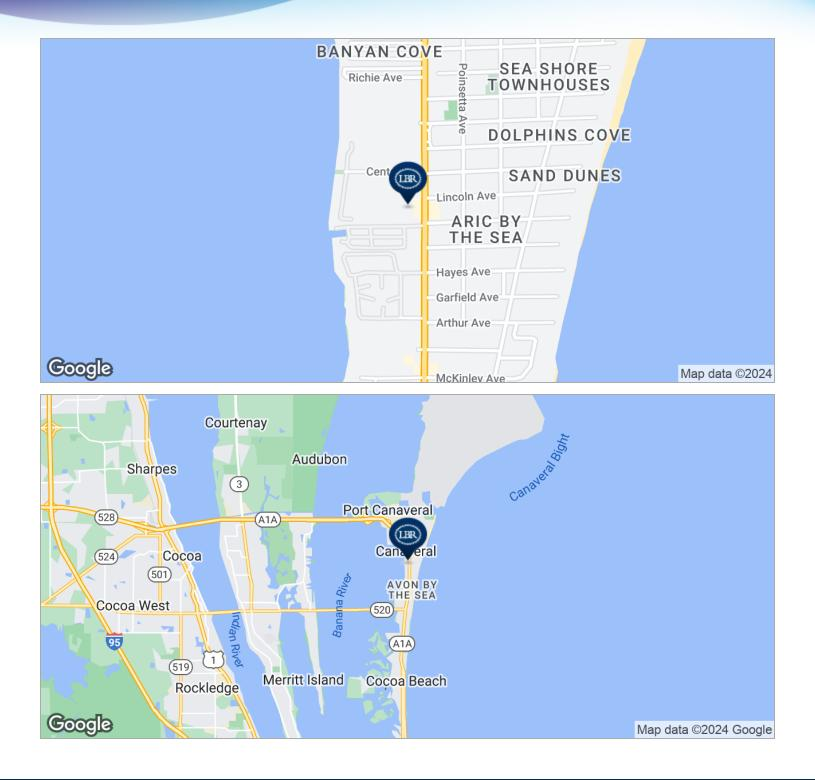
Unit 204

JEFFERY T. ROBISON, CCIM

President | Broker 321.722.0707 X13 jeff@teamlbr.com Lightle Beckner Robison, Inc. 321.722.0707 • teamlbr.com 70 W. Hibiscus Blvd., Melbourne, FL 32901

LOCATION MAPS

Cape Canaveral Professional Center • 7001 N Atlantic Ave Cape Canaveral, FL 32920

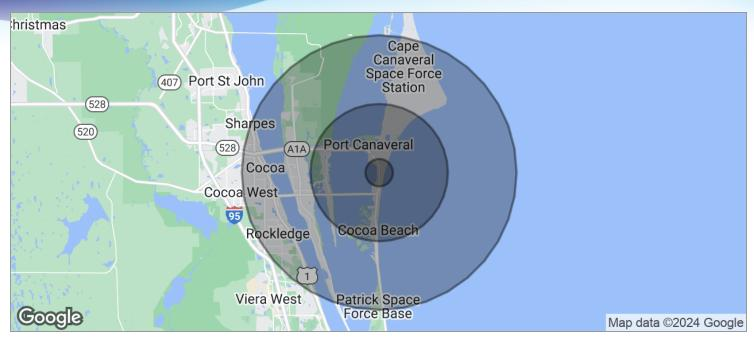


JEFFERY T. ROBISON, CCIM

President | Broker 321.722.0707 X13 jeff@teamlbr.com Lightle Beckner Robison, Inc. 321.722.0707 • teamlbr.com 70 W. Hibiscus Blvd., Melbourne, FL 32901

DEMOGRAPHICS MAP

Cape Canaveral Professional Center • 7001 N Atlantic Ave Cape Canaveral, FL 32920



POPULATION	I MILE	5 MILES	10 MILES
TOTAL POPULATION	3,309	25,961	88,752
MEDIAN AGE	50.8	50.6	46.4
MEDIAN AGE (MALE)	52.3	52.0	46.4
MEDIAN AGE (FEMALE)	50.5	50.9	46.7
HOUSEHOLDS & INCOME	I MILE	5 MILES	10 MILES
TOTAL HOUSEHOLDS	I,875	12,987	39,082
	I,875 I.8	12,987 2.0	39,082 2.3
TOTAL HOUSEHOLDS # OF PERSONS PER HH AVERAGE HH INCOME	,	,	

* Demographic data derived from 2020 ACS - US Census

JEFFERY T. ROBISON, CCIM

President | Broker 321.722.0707 X13 jeff@teamlbr.com Lightle Beckner Robison, Inc. 321.722.0707 • teamlbr.com 70 W. Hibiscus Blvd., Melbourne, FL 32901