
EXECUTIVE SUMMARY

• 1313 South Washington Avenue Titusville, FL 32780



OFFERING SUMMARY

Available SF:

500 SF

PROPERTY OVERVIEW

Two (2) 500 sf spaces for Lease

One (1) space Executive office with reception area, two (2) private offices and one (1) restroom

One (I) space Former Studio with one (I) restroom.

LOCATION OVERVIEW

.5 Miles North of the New Titus Land lust South of Downtown Titusville

Lease Rate: \$16.00 SF/yr (MG)

Building Size: 3,456 SF

AVAILABLE SPACES

• 1313 South Washington Avenue Titusville, FL 32780

Total Space 500 SF Lease Rate: \$16.00 SF/YR (MG)

Lease Type: MG Lease Term:

SPACE	SPACE USE	LEASE RATE	LEASE TYPE	SIZE (SF)	TERM	COMMENTS
Unit A	Office Building	\$16.00 SF/YR	Modified Gross	500 SF	Negotiable	Executive Office space with reception area, two (2) private offices and one (1) restroom.
Unit F	Office Building	\$16.00 SF/YR	Modified Gross	500 SF	Negotiable	Former Studio. Wide open space with one (I)

ADDITIONAL PHOTOS

• 1313 South Washington Avenue Titusville, FL 32780







CHARLES DUVALL

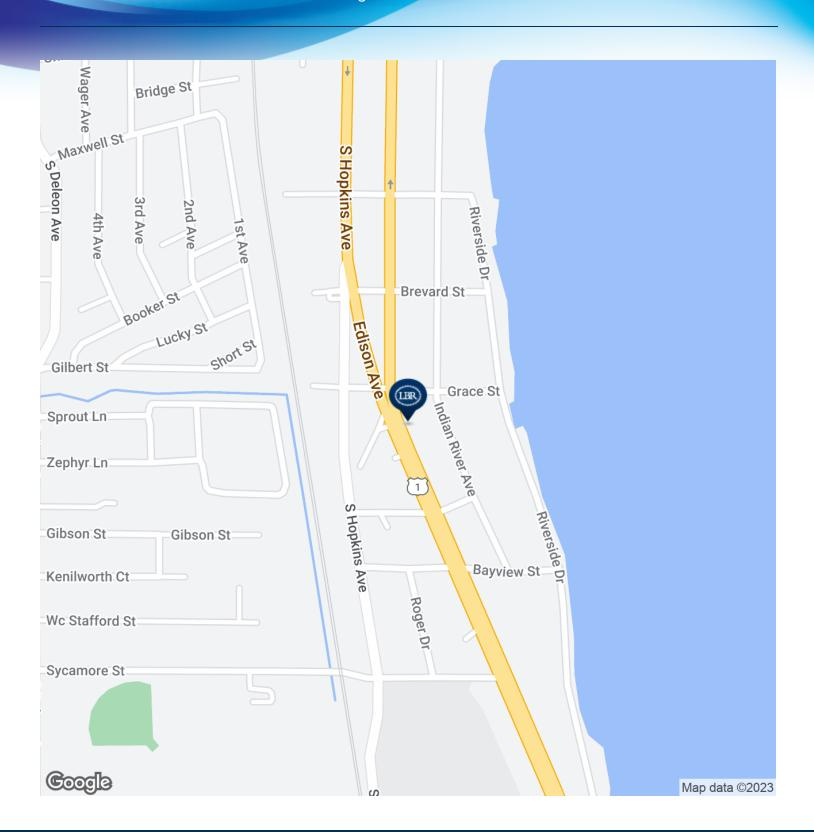
Office Sales & Leasing 321.722.0707 X19 charles@teamlbr.com

Lightle Beckner Robison, Inc.

321.722.0707 • teamlbr.com 70 W. Hibiscus Blvd., Melbourne, FL 32901

LOCATION MAP

• 1313 South Washington Avenue Titusville, FL 32780

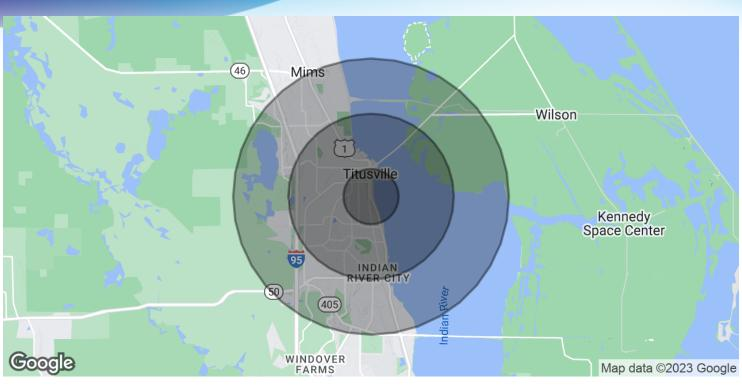


Office Sales & Leasing 321.722.0707 X19 charles@teamlbr.com

Lightle Beckner Robison, Inc.
321.722.0707 • teamlbr.com
70 W. Hibiscus Blvd.,
Melbourne, FL 32901

DEMOGRAPHICS MAP & REPORT

• 1313 South Washington Avenue Titusville, FL 32780



POPULATION	I MILE	3 MILES	5 MILES
Total Population	4,884	30,765	51,509
Average Age	43.0	45.3	45.9
Average Age (Male)	45.9	44.9	45.7
Average Age (Female)	43.5	47.7	47.5
HOUSEHOLDS & INCOME	I MILE	3 MILES	5 MILES
Total Households	3,044	16,816	26,327
# of Persons per HH	1.6	1.8	2.0
Average HH Income	\$38,088	\$45,531	\$51,687
Average House Value	\$112,861	\$170,929	\$174,150

^{*} Demographic data derived from 2020 ACS - US Census