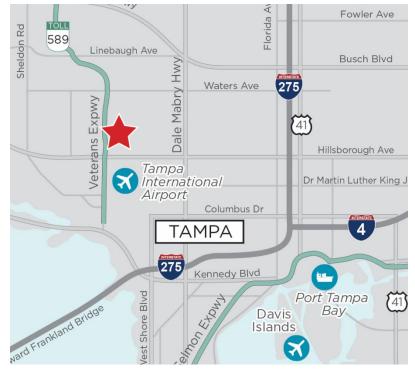



PROPERTY HIGHLIGHTS

- Location: Conveniently located in the Airport Industrial Market near the Veterans Expressway, I-275, and Hillsborough Avenue.
- Space Available:
 - Warehouse: 11,884 SF
 - Clear height: 26'
 - Two (2) 10'x14' dock high overhead doors
 - Parking: 1:1,000 SF
 - Office space
 - Two (2) 9'x11' offices
 - One (1) 18'x14' open office
 - One (1) 11'x15' open office
 - One (1) Restroom
 - Wet pipe sprinkler







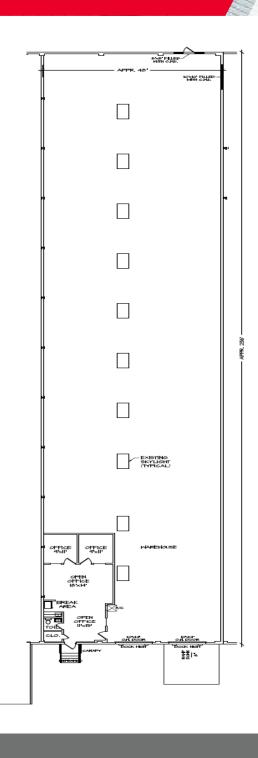


5106 W Hanna Ave

Tampa, FL 33634

11,884 SF

FOR LEASE



JESSICA MIZRAHI, SIOR Managing Director +1 813 804 0886 jessica.mizrahi@cushwake.com

© 2020 Cushman & Wakefield. All rights reserved. The information contained in this communication is strictly confidential. This information has been obtained from sources believed to be reliable but has not been verified. NO WARRANTY OR REPRESENTATION, EXPRESS OR IMPLIED, IS MADE AS TO THE CONDITION OF THE PROPERTY (OR PROPERTIES) REFERENCED HEREIN OR AS TO THE ACCURACY OR COMPLETENESS OF THE INFORMATION CONTAINED HEREIN, AND SAME IS SUBMITTED SUBJECT TO ERRORS, OMISSIONS, CHANGE OF PRICE, RENTAL OR OTHER CONDITIONS, WITHORAWAL WITHOUT NOTICE, AND TO ANY SPECIAL LISTING CONDITIONS IMPOSED BY THE PROPERTY OWNER(S). ANY PROJECTIONS, OPINIONS OR ESTIMATES ARE SUBJECT TO UNCERTAINTY AND DO NOT SIGNIFY CURRENT OR FUTURE PROPERTY PERFORMANCE.

