
#### **VACANT COMMERCIAL / INDUSTRIAL LAND FOR SALE**

# 6020 N US HWY 17-92 DAVENPORT, FL 33837







## MARK ALLEN, CCIM

Florida Licensed Real Estate Broker Florida Licensed General Contractor Florida Licensed Community Association Manager (LCAM) CIPS • ePRO • RESS


#### 407-737-9797

Mark@OrlandoCommercialRealEstate.com www.OrlandoCommercialRealEstate.com

1600 East Amelia Street, Orlando, Florida 32803

Fax: 888-600-6191

## FOR SALE 6020 N US Hwy 17-92 Davenport, FL 33837



Property Type: Vacant Land

Parcel ID: 27-26-12-702500-006140

Zoning: Vacant Commercial

Lot Size: 1.34 Acres

#### HIGHLIGHTS

- 200 FT of frontage on N US Hwy 17-92
- All dry & buildable land
- Multiple uses approved for zoning
- Intersection of 17-92 & Ronald Reagan Pkwy

#### PROPERTY OVERVIEW

Don't miss out on this one of a kind 1.34 acre commercial land! This property is zoned commercial and has multiples uses approved. All 1.34 acres are dry & buildable, plus the lot is mostly cleared. With approx. 200' of frontage on N US 17-92, this property provides a great amount of exposure from both directions. Easy access to Haines City & ChampionsGate.

CONTACT US TO SCHEDULE YOUR PRIVATE SHOWING!



#### PROPERTY LOT LINES



#### PROPERTY OVERVIEW





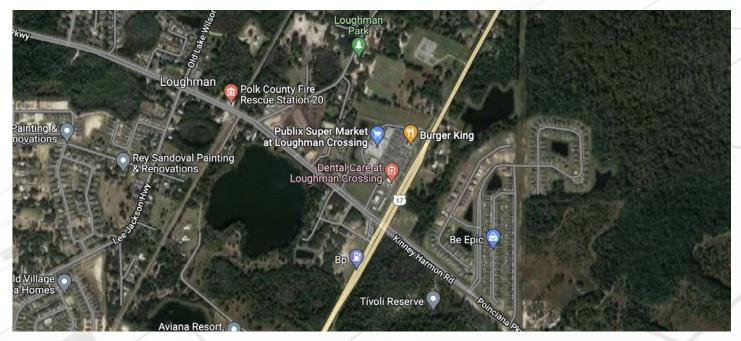
#### PROPERTY OVERVIEW CONT.





#### **MAP OVERVIEWS**





#### DEMOGRAPHICS & INCOME PROFILE

#### **5 MILE RADIUS**

Summary		Census 20:	10	Census 20	20	2022		202
Population		23,309		42,951		49,451		57,6
Households		8,3	27	15,514		17,757		20,8
Families		6,0			-	12,413		14,4
Average Household Size		2.	79	2.	76	2.78		2.
Owner Occupied Housing Units		5,5	96		-	11,592		13,2
Renter Occupied Housing Units		2,7			-	6,165		7,6
Median Age		•	5.7		-	37.6		3
Trends: 2022-2027 Annual Ra	te		Area			State		Natio
Population			3.10%			0.61%		0.2
Households			3.23%			0.62%		0.3
Families			3.11%			0.59%		0.2
Owner HHs			2.64%			0.83%		0.5
Median Household Income			2.55%			3.75%		3.1
			2.00 /0			2022		20
Households by Income				Nu	ımber	Percent	Number	Perc
<\$15,000				7.10	940	5.3%	728	3.
\$15,000 - \$24,999					1,194	6.7%	846	4.
\$25,000 - \$34,999				1,105		6.2%	726	3.
\$35,000 \$34,999					2,310	13.0%	2,165	10
\$50,000 - \$74,999					3,868	21.8%	4,942	23
\$75,000 - \$74,555 \$75,000 - \$99,999					3,109	17.5%	4,115	19
\$100,000 - \$149,999					2,984	16.8%	3,852	18
\$150,000 \$143,333					1,094	6.2%	1,770	8.
\$200,000+					1,153	6.5%	1,673	8
\$200,000+					1,133	0.5%	1,075	۰
Median Household Income				¢7:	0,169		\$79,565	
Average Household Income					5,149		\$111,895	
Per Capita Income					4,084		\$40,310	
rei Capita Income		Cor	nsus 2010	φэ.	4,004	2022	\$40,310	20
Population by Age		Number	Percent	No	ımber	Percent	Number	Per
0 - 4		1,470	6.3%		3,107	6.3%	3,663	6
5 - 9		1,636	7.0%		3,150	6.4%	3,712	6
10 - 14		1,724	7.0%	3,100		6.3%	3,712	6
15 - 19		· .		2,926			•	5
		1,714	7.4%	3,126		5.9%	3,311	
20 - 24 25 - 34		1,311	5.6%			6.3%	3,341	5
		3,192	13.7%	7,528		15.2%	8,765	15
35 - 44		3,643	15.6%		6,550	13.2%	7,980	13
45 - 54		3,379	14.5%		6,198	12.5%	6,775	11
55 - 64		2,662	11.4%		6,117	12.4%	6,744	11
65 - 74		1,698	7.3%		4,724	9.6%	5,584	9
75 - 84		726	3.1%		2,290	4.6%	3,179	5
85+		152	0.7%		637	1.3%	844	1
		nsus 2010		sus 2020		2022		20
Race and Ethnicity	Number	Percent	Number	Percent	Number		Number	Per
White Alone	17,838	76.5%	22,578	52.6%	25,886		29,581	51
Black Alone	2,184	9.4%	4,100	9.5%	4,726		5,424	9.
American Indian Alone	108	0.5%	237	0.6%	283		340	0.
Asian Alone	623	2.7%	1,297	3.0%	1,480	3.0%	1,728	3.
Pacific Islander Alone	21	0.1%	45	0.1%	53		59	0
Some Other Race Alone	1,728	7.4%	6,131	14.3%	7,023	14.2%	8,265	14.
Two or More Races	807	3.5%	8,563	19.9%	10,001	20.2%	12,216	21.
Hispanic Origin (Any Race)	7,246	31.1%	16,676	38.8%	19,159	38.7%	22,379	38.

#### **OUR BROKERAGE**

Our mission is to exceed our client's expectations and deliver a superior experience throughout the entire real estate process. We operate every day with **integrity** and professionalism; we expect the same from our clients!

Our broker, Mark Allen, has been in the real estate industry for over 30 years. We've worked with clients throughout Central Florida, the state of Florida, nationally, and globally.



### **MARK ALLEN, CCIM**

Broker / Owner

Active in Central Florida real estate since 1987

Licensed Florida Real Estate Broker Licensed Community Association Manager Licensed General Contractor



### **Professional Memberships**

CFCAR Central Florida Commercial Association of REALTORS®

**BBF** Business Brokers of Florida

Orlando Regional REALTORS® Association ORRA Florida Association of REALTORS® FAR

National Association of REALTORS® NΔR

#### **Designations**

CCIM Certified Commercial Investment Member **CIPS** Certified International Property Specialist

Internet & Real Estate e-Commerce e-PR0

**RESS** Real Estate Short Sale Specialist

#### **Awards**

Multi-Million Dollar Producer | Central Florida Commercial Association of REALTORS® & Orlando Business Journal Top Commercial Production Award | Central Florida Commercial Association of REALTORS®

#### **Our Team**

We strive to provide the best service to each of our clients. Every member of our team brings to the table a specific skillset that makes Commercial Real Estate Professionals, INC. the best in their market.

#### **AMANDA ADAMS**

Operations Manager & Transaction Coordinator

#### LYNETTE HANSEN

Licensed Sales Associate & Customer Relations/ Research Analyst

