

LAKE MARY OFFICE CONDO

106 COMMERCE STREET SUITE 105 LAKE MARY, FL 32746

OFFICE FOR SALE



2,000 SF



FOR SALE



\$400,000

PROPERTY SUMMARY

 Sale Price:
 \$400,000

 Building Size:
 2,000 SF

 Year Built:
 1988

 Zoning:
 M-1A

 Lake Emma Road AADT:
 16,300 CPD

- Ideal for an owner-user
- Easy access to Interstate 4 and SR-417
- Prestigious Lake Mary address
- 100% office space with potential to convert back of office into warehouse space

DEMOGRAPHICS	1 MILE	3 MILE	5 MILE
Total Population	8,568	52,669	146,741
5-Yr Pop. Increase	9,348	55,735	153,519
Average HH Income	\$88,328	\$121,014	\$105,551
# Households	3,512	20,598	58,141
# Employees	9,516	43,134	102,200





500 Winderley Place Suite 104, Maitland, FL 32751

AMY FOOTE ASSOCIATE

D: 407.660.7500 x313

C: 407.451.5171

afoote@lgwest.com

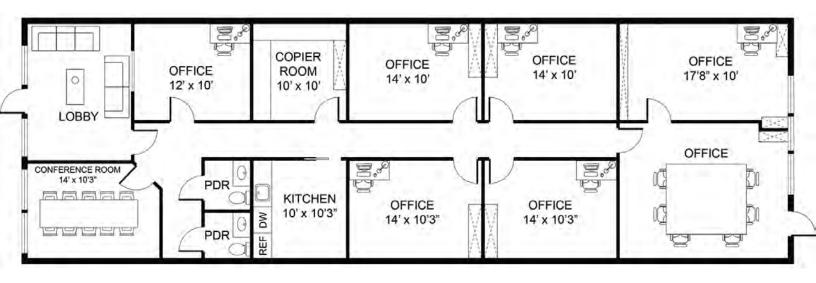
PROPERTIES.LQWEST.COM/LAKE-MARY-OFFICE-CONDO

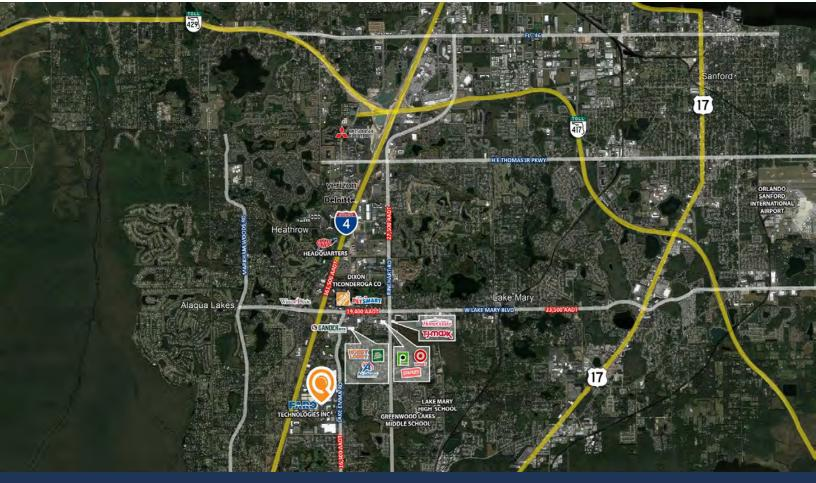
Information obtained from owner(s) or other sources deemed reliable. We have no reason to doubt its accuracy, but cannot guarantee it. All properties subject to change or withdrawal without notice.












Q

LQWEST.COM















Q











Q

